

AGENDA CITY OF CEDAR FALLS, IOWA COMMITTEE OF THE WHOLE MEETING MONDAY, JUNE 01, 2020 6:25 PM AT CITY HALL VIA TELECONFERENCE

To protect against the spread of the COVID-19, the meeting will be held via Videoconference. The public may access/participate in the meeting in the following ways:

- a) By dialing the phone number +13126266799 or +19292056099 or +12532158782 or +13017158592 or +13462487799 or +16699006833 and when prompted, enter the meeting ID (access code) 962 7287 1738.
- b) iPhone one-tap: +13126266799,,96272871738# or +19292056099,,96272871738#
- c) Join via smartphone or computer using this link: https://zoom.us/i/96272871738.
- d) View the live stream on Channel 15 YouTube using this link: https://youtu.be/fmTQixorGMo (view only).
- e) Watch on Cedar Falls Cable Channel 15 (view only).

To request to speak when allowed on the agenda, participants must click "Raise Hand" if connected by smartphone or computer, or press *9 if connected by telephone. All participants will be muted by the presiding officer when not actually speaking.

- Grow Cedar Valley Update.
 (20 Minutes)
- 2. Bills & Payroll. (5 Minutes)



Cedar Falls City Council Work Session –June 1, 2020

Cary Darrah CEO

Lisa Skubal Vice President, Economic Development

Will Frost
Director of Talent Development

Bryan Earnest Grow Cedar Valley, Board Chair

Agenda

1.	Opening Remarks	B. Earnest
2.	External Marketing & Business Growth	L. Skubal
3.	Talent Initiatives	W. Frost
4.	Closing Remarks	C. Darrah



City Council Summary

For the Period: December 2019 - May 2020

Mission: Elevate the economic vitality of our businesses and communities

Grow Cedar Valley
360 Westfield Ave, Suite 200
Waterloo, IA 50701
319/232.1156
Cary Darrah, CEO
cary@growcedarvalley.com
www.growcedarvalley.com
May 20, 2020

ECONOMIC DEVELOPMENT RESULTS

A fundamental part of economic development work is to attract new businesses and support existing business to diversify the economy and reduce the region's vulnerability. Grow Cedar Valley works very closely with the City's economic development staff and many other public and private partners with these collaborative efforts.

Completed Projects

Giant



Company is owned by a Netherlands business that leased 34,000/sf effective January 2020. Located at the former Hawkeye Box facility. Both City Economic Development and Grow Cedar Valley staff had met with the company ahead of the parent company deciding to locate in Cedar Falls. Grow Cedar Valley assisted the company with providing information on "Why Cedar Falls/Cedar Valley", workforce data, cost of doing business compared to other locations being considered and the Cedar Valley Manufacturers Directory that helped provide to corporate the supply chain existing in Cedar Falls and surrounding areas to support the company's long term U.S. operations and growth.

▶ Opportunities/Projects







	Capital Investment	Job Potential	External Projects	Existing Projects
New (includes those not active)	\$283.85M	264	3	0
Total Active	\$376M	1,445	9	2

Note: Jobs and Capital Investment won't correlate; some projects don't provide both or either figure. Information available depends on the project's stage; some projects are more advanced than others.

▶ Marketing

U.S. Lead Generation Campaign

1

Foreign Direct Investment Meetings/ Leads Select USA Trade Show 8

Meetings Chicago Site Selection Consultants 3

New domestic leads

Material for the Call Trip to Site Selectors included industrial and office space in Cedar Falls along with material on Cedar Falls' Industrial Park and Creekside Technology Center. Consultants are being reached out to regularly throughout the year on market conditions changes or tax laws that affect doing business in Iowa and the communities.

Existing Business Services to Cedar Falls Companies

Responses to Assistance Request

Requests include workforce, incentives, land, city services, project assistance and referral assistance.

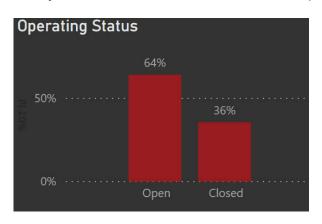


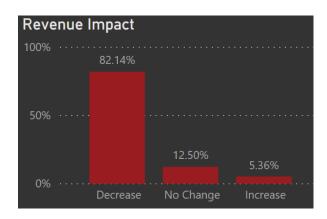
These visits include discussion on expansion/ retention and/or barriers such as workforce.

Cedar Valley COVID-19 Existing Business Impact Assessment

In late April, Grow Cedar Valley led a 6-county existing business impact assessment to quantify the impact of COVID-19. This information allows all organizations to respond to business needs including building & sharing essential resources and advocating on behalf of existing businesses.

56 existing businesses in Cedar Falls participated in the attached assessment in all 6 counties. Below is a summary of the Cedar Falls businesses who responded. Mostly small businesses responding.





► Airport Advocacy

Grow Cedar Valley Air Service Working Group's goal is to assist the Waterloo Airport Board to maximize the economic benefit of the Regional Airport for the Cedar Valley. The working group's primary goal is to facilitate improvements in commercial air service at the Airport. Group members include private and public partners from across the Cedar Valley who have a strong interest in further growing and developing the Regional Airport.

The Air Service working group supported the Director's retention of an air service consultant including a visit with American Airlines to strengthen the relationship. The workgroup created a funding stream for raising money through CFNEIA to sustain the airline consultant's contract.

We appreciate the City of Cedar Falls and Cedar Falls Tourism & Visitors Bureau for their continued partnership with making this a Regional Airport.

TALENT, RECRUITMENT, & COMMUNITY BRANDING - RURAL GENTRIFICATION

Live the Valley

The talent game is not the same as it used to be, but there still is plenty of opportunity.

Live the Valley is a talent attraction and retention initiative that celebrates and promotes the opportunities to live, work and thrive in the Cedar Valley of Iowa. Content continues to be created and promoted about life in the Cedar

Valley and has been shared with over 1.8 million people.

In the context of COVID-19, we felt that it was inappropriate to continue with our traditional advertising and promotion. This has led to a decrease in overall reach to 779,300 in this period from a little over 1,000,000 in the previous period (July – Dec 2019). Live the Valley instead focused on bringing positive news and opportunities to the Cedar Valley community.

For example, Live the Valley partnered with Cedar Valley Strong and hosted two virtual concerts for the Cedar Valley featuring Maddie Poppe and STAMPEDE. Over 1,100 people joined the events live and the videos have been viewed thousands of times since. The concerts made over \$8,500 in discounted gift cards available for purchase through Cedar Valley Strong which supports local small businesses.

Learn more at livethevalley.com/virtual-concerts.



To learn more visit www.livethevalley.com/virtual-concerts

Live the Valley and Cedar Valley Strong will be hosting a free live concert from local star, Maddie Poppe this Friday, May 8, 2020, at 7:30 PM to help support and benefit Cedar Valley Businesses.... See More



10,089 People Reached	4,047 Engagements	Boost Post
○ 10 😵 278	474 Comments 55	Shares 5.5K Views

Rural Gentrification



Gen X 1960-79



Gen Y (millennial) 1980-94



Context

- Postwar Dictatorship and repression in Brazil
- · Capitalism and dominate
- Political transition meritocracy
 - Globalization Economic stability
 - Emergence of internet
- 1995-2010 Mobility and
- multiple realities Social networks
- Digital natives

Behavior

- Idealism
- Revolutionary
- Collectivist
- Materialistic Competitive
 - Individualistic
- Globalist Questioning
- Oriented to self
- Undefined ID
- "Communaholic"
- "Dialoguer" Realistic

- Consumption Ideology
 - Vinvl and movies
- Status
- · Brands and cars Luxury articles
- Flagships
- Experience · Festivals and travel
- Uniqueness • Unlimited Ethical

During COVID-19, we have seen a leveling of the community playing field, a reset. This county's workforce has been given an opportunity to reevaluate their positions and upskill. So, how will the next few years look? Let us look at Generation Z as they will be filling into Grow Cedar Valley's target market for talent attraction initiatives (coupled with Gen Y). The digital-savvy and younger working class had the easiest transition to the new normal, and as time moves on, this will continue to be reinstated.

Rural Gentrification Contd.

Gen Z has a desire for a sense of place and a purpose of oneself. As time moves forward, the comfortability with the idea of remote work will become more prevalent. According to Gallup, 63% of America's workers worked from home in the last 7 days (5/13/2020). In the last council report, Grow Cedar Valley outlined a survey from PDI. "A research study conducted by PDI this year found that Job Opportunities are the main factor for relocation 85% of the time."

With the gradual move to remote work, this percentage will start to decrease. It will become more about what cities and towns can offer residents in terms of recreation and community, and the brand or public perception of that community. The Cedar Valley is positioned well.

Rural Gentrification is a new term that Grow Cedar Valley discovered as the mass media blitz began surrounding COVID-19. Gentrification suggests an increase in status or perception of a specific region, district, or community. With the consistent messaging about staying away from others, avoiding crowds and population centers, Grow Cedar Valley is positioning to be ready with messaging to support the Cedar Valley with context to this idea. The Cedar Valley boasts hundreds of miles of trails and, more specifically, the amenitites such as the local restaurants in downtown Cedar Falls, and the culutral events and activities will be included in the promotional campaign.

Partnerships & The Iowan Project

Messaging that is sensitive and timely is the name of the game. Live the Valley has partnered with the Iowa Economic Development Authority in a Co-Op marketing program to promote the Cedar Valley through the statewide marketing initiative, This Is Iowa. Additionally, Live the Valley continues to partner with the Technology Association of Iowa and the Iowan Project.

In October, Will Frost, director of talent, and Aaron Jarnagin, digital marketing specialist, joined the Iowan Project in Denver, CO with the help of Pixel Labs, a local marketing agency. Will and Aaron wanted the Cedar Valley to stand out at the Iowan's project event, typically a networking event. The team put together virtual reality experiences that allowed the technology ex-pats to "step into" the Cedar Valley, even though we were hundreds of miles away.



The response was incredible, with many ex-pats being from the area, remembering the old, and marveling at the new. The team covered Lost Island waterpark, the downtowns, and bike trails! There are plans in place to expand this project into its own Cedar Valley virtual tour.

Watch the recap video at https://www.youtube.com/watch?v=yUMtMm37a98.

Your continued support makes these projects possible and Grow Cedar Valley is honored to represent the Cedar Valley in unique and creative ways. We look forward to the city of Cedar Fall's continued partnership and are excited for the opportunities to come.

Keeping Up With COVID-19

For Grow Cedar Valley and many other organizations, a huge barrier to resources and assistance was sifting through information and knowing where to go for assistance. When Grow Cedar Valley launched www.growcedarvalley.com/covid-19, it was a start, but it was not enough.

Grow Cedar Valley increased their digital touchpoints with businesses, including a twice a week webcast series developed to share information from the main and direct sources in the Cedar Valley. The series has featured the Mayors, superintendents, health care officials and many others to share resources and best practices.



The webcasts have been viewed thousands of times across Grow Cedar Valley's social media platforms, and we will

WORKFORCE GROWTH & DEVELOPMENT

continue the webcasts as updates and new information continues to be released.

Workforce Development, COVID-19, & Beyond

Due to the economic effects of COVID-19 the workforce challenges facing the Cedar Valley has done a 180-degree change. Because of this Grow Cedar Valley is developing a comprehensive plan for regional workforce development during the COVID-19 crisis and afterwards. This process involves using best practices from around the globe to draft a plan that will leverage our resources and mission to positively affect and uplift businesses in the Cedar Falls area, help displaced employees upskill and reenter the economy and, assist our regional partners in their own planning efforts.

► Economic Inclusion

The Economic Inclusion (EI) Partnership's (committee of Grow Cedar Valley) focus is to empower employers with best practices for inclusiveness to strengthen and diversify the workforce. Economic Inclusion that celebrates diversity to shape an environment that is open and accessible to anyone who wishes to participate in the local economy.

2020 Economic Inclusion Conference

Plans are underway for Grow Cedar Valley's 2020 Economic Inclusion Conference. Last year over 200 Cedar Valley employers, educators, and community members attended the annual Economic Inclusion joint conference between the University of Northern Iowa and Grow Cedar Valley. This year we anticipate upward of 300+ attendees.



We Are Network!

Grow Cedar Valley's Economic Inclusion Working Team has become a Network. This network was created to ensure inclusion accountability for area businesses and organizations, to develop Economic Inclusion employment strategies and, feature work being done by other partners. This network is also a convening of organizations and community members to serve as a catalyst, partner and, resource for inclusion in the workplace. The network has hosted over 5 partners presentations and have engaged with dozens of different organizations.

WORKFORCE GROWTH & DEVELOPMENT CONTD.

▶ Women in Leadership

As a result of the success of the Cedar Valley's first Leadercast Women event in October 2019, Grow Cedar Valley assembled a working task force to examine existing resources for professional women in the Cedar Valley and identify any gap areas. In late May 2020, the task force will be launching a much-needed compilation of those existing resources on Grow Cedar Valley's website for anyone to access. Future steps will be to identify and fill the gaps to promote professional development opportunities for women in the Cedar Valley.



▶ Local Collaborations & Partnerships

EMBARC:

Grow Cedar Valley is partnering with EMBARC to provide training to newcomer communities regarding the skills needed to be hired and succeed in their jobs, understand the work culture, expectations and prepare for job interviews. The partnership will also provide education to businesses on how to tap into these newcomer communities when recruiting new hires as well as cultural competency training. This project is set to commence 3rd quarter of 2020.

One Cedar Valley Getting to Work

In partnership with lowaWorks, the University of Northern Iowa, Child Care Resources, the cities of Cedar Falls and Waterloo and many other organizations, Grow Cedar Valley has helped to create a multifaceted method to address our workforce barriers. This project is a Future Ready Iowa talent development initiative. Grow Cedar Valley co-leads the effort to convene community wide organizations and leaders to address workforce development for the most at-risk

UNI & Wartburg Career Fairs

Grow Cedar Valley attends these events to speak with dozens of students about employment opportunities in Waterloo and the Cedar Valley post-graduation.

Equity Initiative

Grow Cedar Valley has partnered with the Black Hawk County Department of Public Health's Equity Initiative. This community wide initiative looks at how systems of inequity affects the health and wellbeing of the community. Grow Cedar Valley has helped with the creation of a provisional system map detailing the reinforced systems of equity and inequity affecting the Cedar Valley area.

ADDED BENEFITS

► Events Attended by City Reps

Debi Durham – Cedar Valley Presentation
Good Morning Cedar Valley December 2019
Pre-Session Legislative Reception
Business After Hours February 2020
lowa Business Council's 2020 Competitive Dashboard
Good Morning Cedar Valley March 2020
Friday Forum March 2020

Item 1.

ADDED BENEFITS CONTD.

▶ Other Services to the City





Times the City's directory listing was accessed on the Grow Cedar Valley website (over the last 12 months)



GOVERNMENT AFFAIRS & ADVOCACY

Grow Cedar Valley staff attends Cedar Falls Council Meetings on a regular basis. When warranted, Grow Cedar Valley representatives have spoken in support of various economic and community development projects that are beneficial to the economic growth and the business community in Cedar Falls.



TECHWORKS CAMPUS

Iowa Economic Development Authority (IEDA)

IEDA has contracted with Curtis Burnett, LLC to spearhead a project to develop recommendations for the TechWorks Campus - project started January '19, completion end of 2020.



economic develop

Cedar Valley COVID-19 Business Impact Assessment

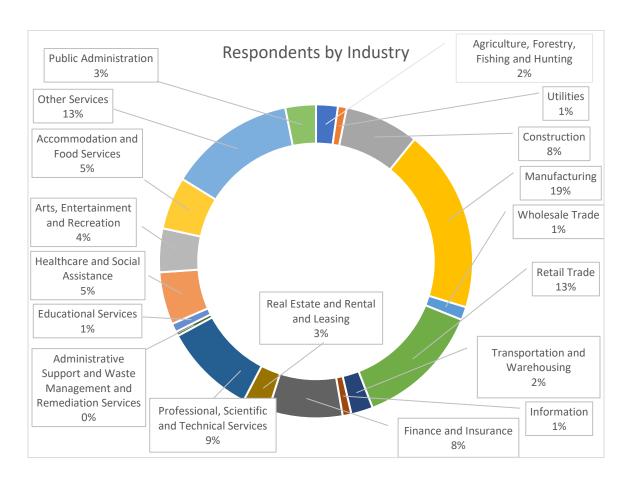
April 20, 2020 through April 24, 2020

Intent: The goal is to quantify the impact of COVID-19 on existing businesses in Black Hawk, Butler, Bremer, Buchanan, Chickasaw and Grundy Counties. This was done in collaboration across organizations that included local and regional chamber, economic development, cities, and main streets among other supporters. This information allows all organizations to respond to business needs including building & sharing essential resources and advocating on behalf of existing businesses.

Number of Businesses Responding = 223

Key Facts

- Fewer than 105 employees were terminated from their job;
- ➤ 35 or 15.7% of companies have furloughed employees;
- Survey results indicated layoffs of 470 people with a majority coming from the Accommodation and Food Services, Retail Trade, Manufacturing and Healthcare sectors;
- Most respondents have experienced some level of decrease revenue.



Operations

Operating Status

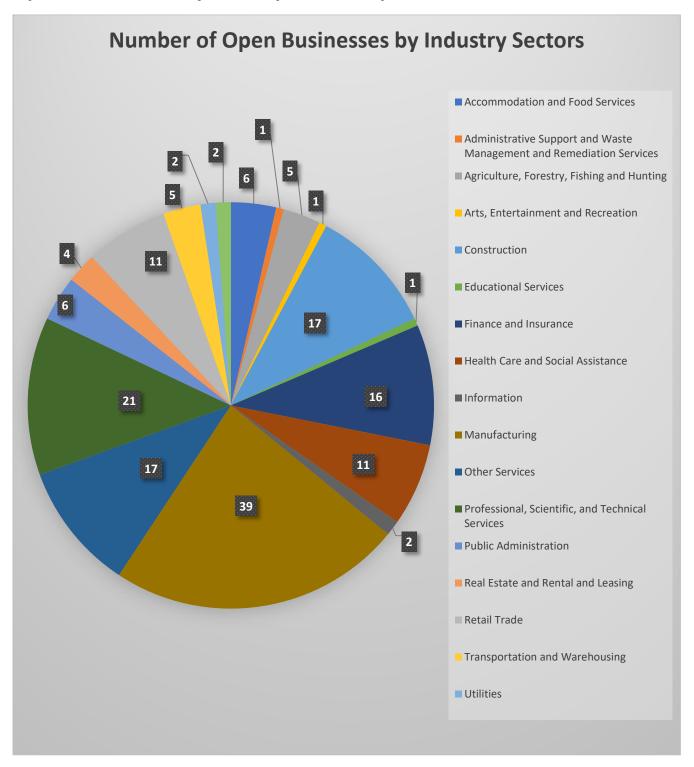
At the time of the survey, 53 business closed, 170 remained open.



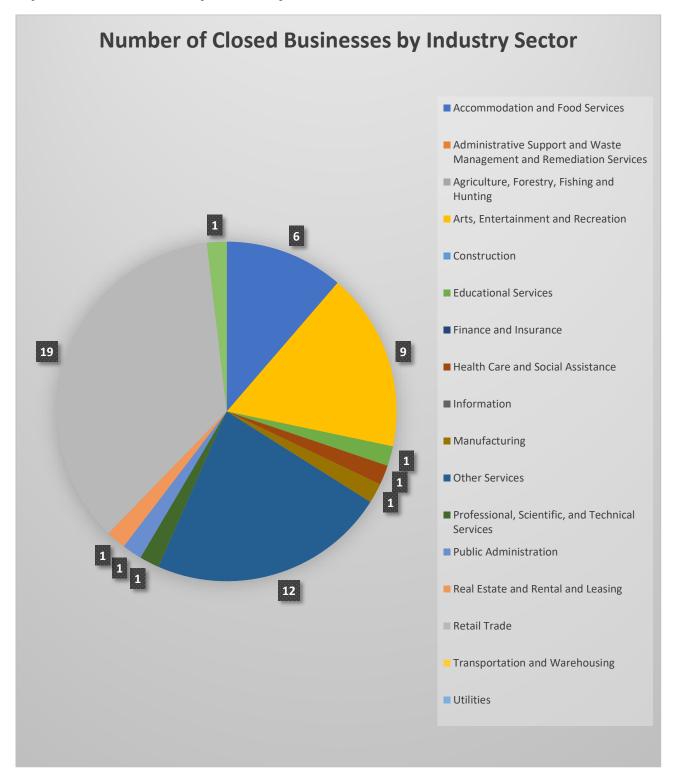
While 76% remained operational, some on-site operating levels varied.



Operational Status by Industry Sector – Open

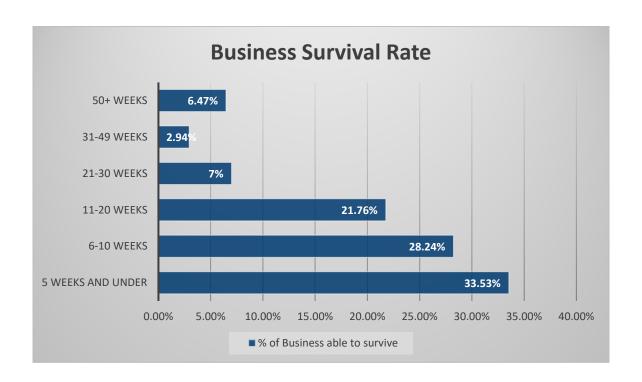


Operational Status by Industry Sector – Closed



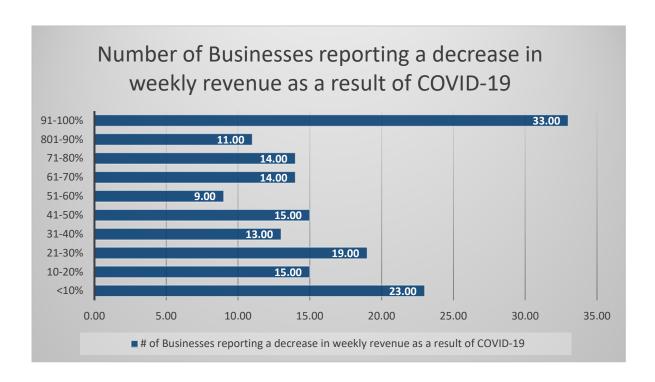
Business Survival by Week

At the end of April, businesses were asked what their survival be with their current and expected revenue over the coming weeks. Only 16.41% indicated they could last in excess of 21 weeks if current governmental restrictions remained in place/unchanged. Nearly 62% would survive under 10 weeks.



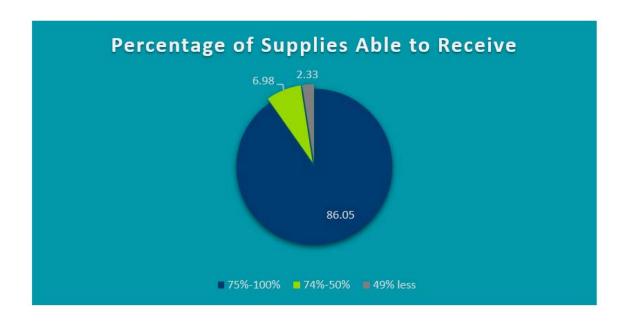


Decrease in Weekly Revenue

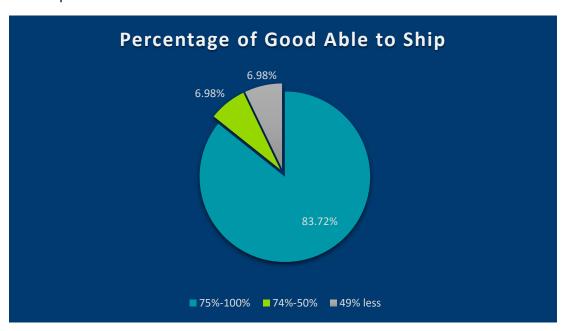


Supply Chain – Manufacturers

The chart below illustrates their capability to receive supplies during the pandemic from 43 manufacturers who responded to the survey.



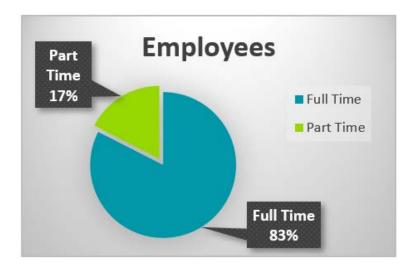
In addition to receiving supplies, businesses in the manufacturing sector reported on their ability to ship and/or deliver products.



Workforce

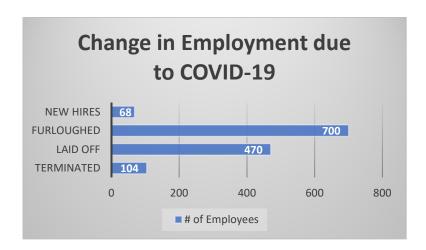
Status

223 responding businesses reported a total number of employees at 12,388. Of that total employee count, 10,221 (83%) were classified as full-time employees and 2,167 (17%) were employed on a part-time basis.



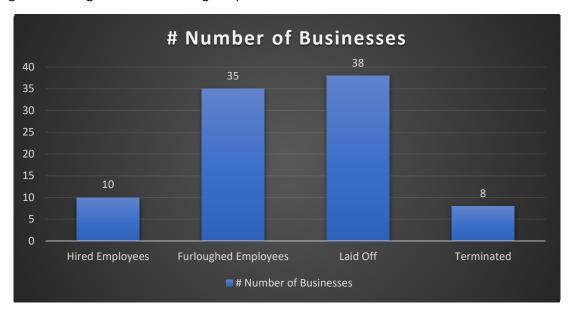
Workforce Status Change

In response to COVID-19, businesses had to adjust their workforce to adapt to the uncertainty affecting the health and safety of their workforce as well as responding to the regulations by the State of Iowa. The charts below illustrate the change in workforce experienced by these businesses.



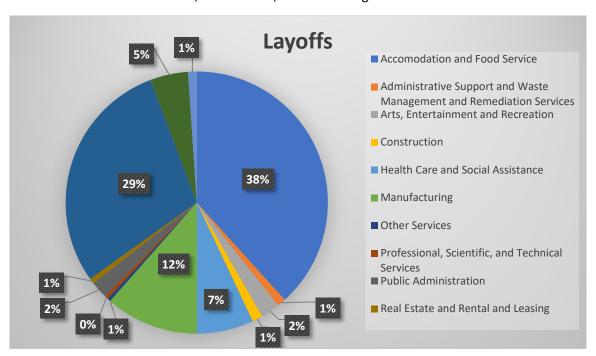
Workforce Change by Number of Businesses

While 81 (35.9%) of the business reporting made changes to their workforce, 143 (64.1%) did not. Of the 80 business that made workforce changes. Some business took more than one action as a way to manage their change in revenue during the pandemic.



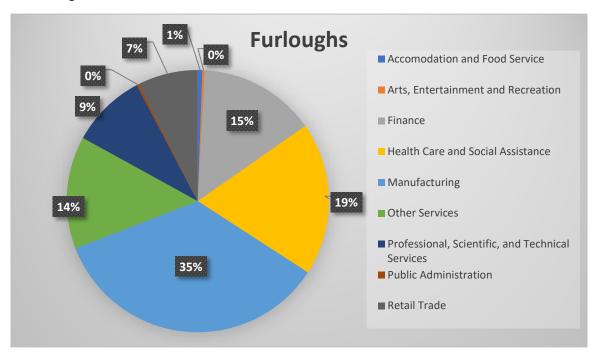
Workforce Change by Industry Sectors

The industry sectors hardest hit regarding a decrease in their workforce due to **layoffs** are: Accommodation and Food Services, Retail Trade, Manufacturing and Healthcare.

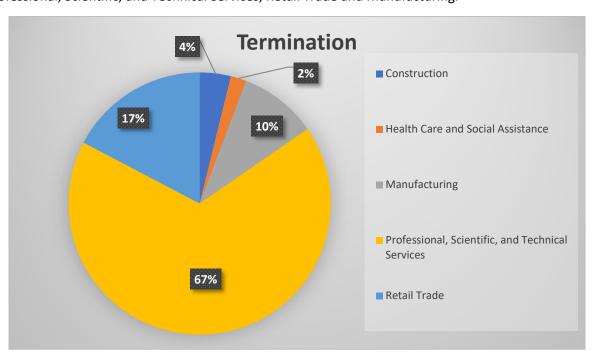


Workforce Change by Industry Sectors – continued

The industry sectors hardest hit regarding a decrease in their workforce due to **furloughs** are: Manufacturing, Healthcare, Finance Retail Trade and Other Services.

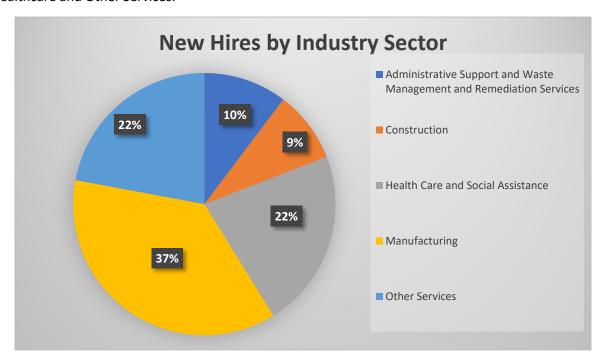


The industry sectors hardest hit regarding a decrease in their workforce due to **terminations** are: Professional, Scientific, and Technical Services, Retail Trade and Manufacturing.



Workforce Change by Industry Sectors – continued

The industry sectors seeing an increase in their workforce due to **new hires** are: Manufacturing, Healthcare and Other Services.



Compiled and Prepared by Grow Cedar Valley May 11, 2020

Daily Invoices for Council Meeting 06/01/20 ACCOUNT ACTIVITY LISTING

PREPARED 05/28/2020, 11:40:25 PROGRAM GM360L

CITY OF CEDAR FALLS

ACCOUNTING PERIOD 11/2020

GROUP PO ACCTGTRANSACTION NBR NBR PER. CD DATE NUMBEI	R DESCRIPTION	DEBITS	CREDITS	
FUND 101 GENERAL FUND 101-1008-441.72-99 OPERATING SUPPLIES ,				
1879 11/20 AP 05/12/20 0394460 POC#8031880-REPL.POSTAGE		136.25		05/15/20
ACCOUNT TOTAL	1	136.25	.00	136.25
101-1028-441.72-99 OPERATING SUPPLIES , 1879 11/20 AP 05/12/20 0394460		135.75		05/15/20
POC#8031880-REPL.POSTAGE 1879 11/20 AP 05/12/20 0394460	02/18/20-05/12/20 CMRS-POC	94.90		05/15/20
POC#8031880-REPL.POSTAGE		000.65		
ACCOUNT TOTAL		230.65	.00	230.65
101-1028-441.81-53 PROFESSIONAL SERVICE 1890 11/20 AP 05/15/20 0394471 RMB:POL.CHIEF TRAVEL EXP.		353.92		05/18/20
ACCOUNT TOTAL		353.92	.00	353.92
101-1048-441.71-01 OFFICE SUPPLIES / OF 1879 11/20 AP 05/12/20 0394460 POC#8031880-REPL.POSTAGE	CMRS-POC	22.75		05/15/20
ACCOUNT TOTAL	ı.	22.75	. 00	22, 75
101-1060-423.72-99 OPERATING SUPPLIES / 1879 11/20 AP 05/12/20 0394460 POC#8031880-REPL.POSTAGE	CMRS-POC	38.05		05/15/20
ACCOUNT TOTAL		38.05	.00	38.05
101-1060-423.86-01 REPAIR & MAINTENANCE 1858 10/20 AP 03/30/20 0394456 ADD PROJECT CODE	STOREY KENWORTHY		70.90	05/11/20
1858 10/20 AP 03/30/20 0394456 CASE OF MEDIUM GLOVES		70.90		05/11/20
PROJECT#: 012020 1858 10/20 AP 03/16/20 0394362 ADD PROJECT CODE	STOREY KENWORTHY LATEX FREE GLOVES		36.70	05/11/20
1858 10/20 AP 03/16/20 0394362 LATEX FREE GLOVES		36.70		05/11/20
PROJECT#: 012020 1858 10/20 AP 03/16/20 0394362 ADD PROJECT CODE	STOREY KENWORTHY LIQUID SOAP (X2)		6.84	05/11/20

PAGE 2

ACCOUNTING PERIOD 11/2020

PREPARED 05/28/2020, 11:40:25 ACCOUNT ACTIVITY LISTING PROGRAM GM360L

RCD:LIEN RELEASE J.BECK-1028 W. 12TH ST:

ACCOUNT TOTAL

CITY OF CEDAR FALLS

GROUP PO ACCTG ----TRANSACTION----NBR NBR PER. CD DATE NUMBER DESCRIPTION POST DT ----FUND 101 GENERAL FUND 101-1060-423.86-01 REPAIR & MAINTENANCE / REPAIR & MAINTENANCE continued 10/20 AP 03/16/20 0394362 STOREY KENWORTHY 6.84 05/11/20 LIQUID SOAP (X2) PROJECT#: 012020 ACCOUNT TOTAL 114.44 114.44 ...00 101-1060-423.89-34 MISCELLANEOUS SERVICES / ENDOWMENT SUPPORTED PROG. 11/20 AP 12/04/19 0393997 BRENT ALLAN ENTERTAINMENT 550.00 05/27/20 ALLEN PERFORMANCE-VIRTUAL VOID CHECK-CHANGED PROGRM 11/20 AP 12/04/19 0394009 KOLLUM, JASON 1948 925.00 05/27/20 VOID CHECK-EVENT POSTPONE TEEN JUGGLING SHOWS 1948 11/20 AP 12/04/19 0394013 OSMAN, MIKAYLA 300.00 05/27/20 VOID CHECK-EVENT CHANGED PERFORMANCE VIRTUAL 1,775.00 1,775.00-ACCOUNT TOTAL .00 101-1118-441.72-99 OPERATING SUPPLIES / POSTAGE 11/20 AP 05/12/20 0394460 CMRS-POC 05/15/20 1879 33.30 POC#8031880-REPL.POSTAGE 02/18/20-05/12/20 ACCOUNT TOTAL .00 33.30 33.30 101-1158-441.71-01 OFFICE SUPPLIES / OFFICE SUPPLIES 11/20 AP 05/12/20 0394460 CMRS-POC 6.00 05/15/20 POC#8031880-REPL.POSTAGE 02/18/20-05/12/20 ACCOUNT TOTAL 6.00 . 00 6.00 101-1199-421.31-10 HUMAN DEVELOPMENT GRANTS / GRANTS - CULTURAL SERVICE 11/20 AP 05/12/20 0394460 CMRS-POC 5.00 05/15/20 POC#8031880-REPL.POSTAGE 02/18/20-05/12/20 ACCOUNT TOTAL 5.00 .00 5.00 101-1199-441.81-03 PROFESSIONAL SERVICES / RECORDING FEES 11/20 AP 05/22/20 0394507 BLACK HAWK CO.RECORDER 7.00 05/26/20 GRANT WILLIAMSON RCD:LIEN RLS.891412227002 11/20 AP 05/21/20 0394508 BLACK HAWK CO.RECORDER 7.00 1941 05/26/20 RCD:SATISFACT.& DISCHARGE DENA K. SNOWDEN 11/20 AP 05/07/20 0394457 BLACK HAWK CO.RECORDER 7.00 1879 05/15/20

21.00

0.0

21.00

PREPARED 05/28/2020, 11:40:25 ACCOUNT ACTIVITY LISTING PAGE 3
PROGRAM GM360L ACCOUNTING PERIOD 11/2020

CITY OF CEDAR FALLS GROUP PO ACCTG ----TRANSACTION----NBR NBR PER. CD DATE NUMBER DESCRIPTION DEBITS CREDITS POST DT ----FUND 101 GENERAL FUND 101-1199-441.81-07 PROFESSIONAL SERVICES / CF COMMUNITY FOUNDATION 11/20 AP 05/12/20 0394460 CMRS-POC 23.50 05/15/20 POC#8031880-REPL.POSTAGE 02/18/20-05/12/20 23.50 a 0 0 ACCOUNT TOTAL 23.50 101-1199-441.81-09 PROFESSIONAL SERVICES / HUMAN RIGHTS COMMISSION 11/20 AP 05/12/20 0394460 CMRS-POC .50 05/15/20 1879 POC#8031880-REPL.POSTAGE 02/18/20-05/12/20 .00 ACCOUNT TOTAL . 50 . 50 101-1199-441.89-13 MISCELLANEOUS SERVICES / CONTINGENCY 11/20 AP 05/11/20 0394511 CEDAR FALLS UTILITIES 52.54 05/28/20 UTILITIES THRU 5/11/20 .00 ACCOUNT TOTAL 52.54 52.54 101-2203-423.88-17 OUTSIDE AGENCIES / CEDAR FALLS BAND 11/20 AP 05/20/20 0394499 CEDAR FALLS MUNICIPAL BAND 1928 2.441.31 05/22/20 PROPERTY TAX PAYMENT ACCOUNT TOTAL 2,441.31 .00 2,441.31

POC#8031880-REPL.POSTAGE 02/18/20-05/12/20 ACCOUNT TOTAL 13.50 .00 13.50 101-2235-412.71-07 OFFICE SUPPLIES / CODE ENFORCEMENT SUPPLIES 11/20 AP 05/12/20 0394460 CMRS-POC 76.50 05/15/20 1879 POC#8031880-REPL.POSTAGE 02/18/20-05/12/20 ACCOUNT TOTAL 76.50 - 00 76.50 101-2235-412.72-99 OPERATING SUPPLIES / POSTAGE 11/20 AP 05/12/20 0394460 CMRS-POC 05/15/20 241.65 1879

02/18/20-05/12/20

13.50

241.65

.00

05/15/20

241.65

101-2245-442.72-99 OPERATING SUPPLIES / POSTAGE

POC#8031880-REPL.POSTAGE

101-2205-432.72-99 OPERATING SUPPLIES / POSTAGE

11/20 AP 05/12/20 0394460 CMRS-POC

ACCOUNT TOTAL

1879

PAGE 4

ACCOUNT ACTIVITY LISTING PREPARED 05/28/2020, 11:40:25 ACCOUNTING PERIOD 11/2020 PROGRAM GM360L

CITY OF CEDAR FALLS

GROUP PO ACCTG ----TRANSACTION----DEBITS CREDITS NBR NBR PER. CD DATE NUMBER DESCRIPTION POST DT ----FUND 101 GENERAL FUND 101-2245-442.72-99 OPERATING SUPPLIES / POSTAGE continued 210.00 05/15/20 11/20 AP 05/12/20 0394460 CMRS-POC 02/18/20-05/12/20 POC#8031880-REPL.POSTAGE 210.00 .00 ACCOUNT TOTAL 210.00 101-2253-423.71-01 OFFICE SUPPLIES / OFFICE SUPPLIES 05/15/20 144.70 11/20 AP 05/12/20 0394460 CMRS-POC POC#8031880-REPL.POSTAGE 02/18/20-05/12/20 .00 144.70 144.70 ACCOUNT TOTAL 101-2253-423.85-01 UTILITIES / UTILITIES 05/28/20 11/20 AP 05/11/20 0394511 CEDAR FALLS UTILITIES 2.091.88 1954 UTILITIES THRU 5/11/20 ACCOUNT TOTAL .00 2.091.88 2,091.88 101-2253-423.85-05 UTILITIES / POOL UTILITIES 05/28/20 11/20 AP 05/11/20 0394511 CEDAR FALLS UTILITIES 847.83 1954 UTILITIES THRU 5/11/20 ACCOUNT TOTAL 847.83 .00 847.83 101-2253-423.89-14 MISCELLANEOUS SERVICES / REFUNDS 11/20 AP 05/26/20 0394514 LIZ BERNS 1,920.00 05/28/20 REFUND-CAMPS CANCELLED 11/20 AP 05/21/20 0394503 JULIE BRINKMAN 1,920.00 05/22/20 1928 CITY BUILDINGS CLOSED REFUND-CAMP CF 11/20 AP 05/20/20 0394504 LORI CLARK-FULLER 1,920.00 05/22/20 CITY BUILDINGS CLOSED REFUND-CAMP CF 11/20 AP 05/19/20 0394505 SHERI SPENCE 1928 960.00 05/22/20 REFUND-CAMP CF CITY BUILDINGS CLOSED 11/20 AP 05/19/20 0394496 ALBERTA YOUNG 110.00 05/22/20 1928 CITY BUILDINGS CLOSED REFUND-SHELTER RENTAL 11/20 AP 05/18/20 0394491 KEVIN CHRISTMAN 1904 1,148.00 05/20/20 CITY BUILDINGS CLOSED REFUND-CAMP CF-AFTER CARE 11/20 AP 05/18/20 0394489 JENNIFER ZIERKE 960.00 05/20/20 1904 REFUND-CAMP CF CITY BUILDINGS CLOSED STEPHANIE BURKE 960.00 05/18/20 11/20 AP 05/15/20 0394481 1890 CITY BUILDINGS CLOSED REFUND-CAMP CF 1890 11/20 AP 05/15/20 0394478 KELLY KOBLISKA 960.00 05/18/20 REFUND-CAMP CF CITY BUILDINGS CLOSED JENNIFER THOMPSON 1,920.00 05/18/20 11/20 AP 05/15/20 0394475 1890 CITY BUILDINGS CLOSED REFUND-CAMP CF 1890 11/20 AP 05/14/20 0394469 BRADON HOLMQUIST 156.00 05/18/20

 PREPARED
 05/28/2020, 11:40:25
 ACCOUNT ACTIVITY LISTING
 PAGE 5

 PROGRAM
 GM360L
 ACCOUNTING PERIOD 11/2020

CITY OF CEDAR FALLS

CITY OF (CEDAR FALLS				
GROUP I NBR NE	PO ACCTGTRANSACTION BR PER. CD DATE NUMBER	DESCRIPTION	DEBITS	CREDITS	CURRENT BALANCE
	GENERAL FUND 8-423.89-14 MISCELLANEOUS SERVICE		continued		
1890	REFUND-PARTIAL MEMBERSHIP 11/20 AP 05/14/20 0394479 REFUND-SHELTER RENTAL	MICHAEL STREI	22.00		05/18/20
1879	11/20 AP 05/11/20 0394461 REFUND-GATEWAY RENTAL		110.00		05/15/20
1879	11/20 AP 05/11/20 0394462 REFUND-TOT LOT WEEK 2		32.00		05/15/20
	ACCOUNT TOTAL		13,098.00	÷ 00	13,098.00
101-2280 1879	0-423.72-99 OPERATING SUPPLIES / 11/20 AP 05/12/20 0394460 POC#8031880-REPL.POSTAGE	CMRS-POC	50.40		05/15/20
	ACCOUNT TOTAL		50.40	.00	50.40
101-2280 1954	9-423.85-01 UTILITIES / UTILITIES 11/20 AP 05/11/20 0394511 UTILITIES THRU 5/11/20		378.38		05/28/20
	ACCOUNT TOTAL		378.38	.00	378 38
1954	-423.89-14 MISCELLANEOUS SERVICE 11/20 AP 05/26/20 0394512 REFUND-RENTAL CANCELLED	S / REFUNDS JENNIFER SIMPSON COVID-19 CONCERNS	600.00		05/28/20
1954	11/20 AP 05/22/20 0394516 REFUND-CAMPS CANCELLED	MELINDA NEUMANN CITY BUILDINGS CLOSED	320.00		05/28/20
1941	11/20 AP 05/21/20 0394510	LAURA RILEY	320.00		05/26/20
1941	REFUND-CAMPS CANCELLED 11/20 AP 05/21/20 0394509 REFUND-CAMPS CANCELLED	CITY BUILDINGS CLOSED CHRIS ROTH CITY BUILDINGS CLOSED	320.00		05/26/20
1904	11/20 AP 05/19/20 0394488 REFUND-CAMPS CANCELLED	ELLEN TRUNNELL CITY BUILDINGS CLOSED	160.00		05/20/20
1904	11/20 AP 05/19/20 0394483 REFUND-CAMPS CANCELLED	AMANDAJEAN NOLTE CITY BUILDINGS CLOSED	320.00		05/20/20
1904	11/20 AP 05/19/20 0394490 REFUND-CAMPS CANCELLED	JORDAN BUHR CITY BUILDINGS CLOSED	320.00		05/20/20
1904	11/20 AP 05/19/20 0394487 REFUND-CAMPS CANCELLED	ELIZABETH LEFLER CITY BUILDINGS CLOSED	160.00		05/20/20
1904	11/20 AP 05/19/20 0394484 REFUND-CAMPS CANCELLED	ANNA LING CITY BUILDINGS CLOSED	640.00		05/20/20
1904	11/20 AP 05/19/20 0394492 REFUND-CAMPS CANCELLED	REBECCA RINEHART CITY BUILDINGS CLOSED	1,728.00		05/20/20
1890	11/20 AP 05/15/20 0394467 REFUND-CAMPS CANCELLED	ANDREA REIHER-ODOM CITY BUILDINGS CLOSED	200.00		05/18/20
1890	11/20 AP 05/15/20 0394476	JESSIE CHRISTMAN	600.00		05/18/20

PAGE 6

ACCOUNTING PERIOD 11/2020

PREPARED 05/28/2020, 11:40:25 ACCOUNT ACTIVITY LISTING PROGRAM GM360L

CITY OF CEDAR FALLS

GROUP PO ACCTG ----TRANSACTION----NBR NBR PER. CD DATE NUMBER DESCRIPTION DEBITS CREDITS POST DT ----FUND 101 GENERAL FUND 101-2280-423.89-14 MISCELLANEOUS SERVICES / REFUNDS continued REFUND-CAMPS CANCELLED CITY BUILDINGS CLOSED 1890 11/20 AP 05/14/20 0394474 JENNIFER REINHARDT 300.00 05/18/20 REFUND-CAMPS CANCELLED CITY BUILDINGS CLOSED 11/20 AP 05/14/20 0394480 SONYA WENZEL 640.00 1890 05/18/20 REFUND-CAMPS CANCELLED CITY BUILDINGS CLOSED 11/20 AP 05/14/20 0394470 DANA MORGAN 320.00 1890 05/18/20 REFUND-CAMPS CANCELLED CITY BUILDINGS CLOSED 1890 11/20 AP 05/14/20 0394472 ELIZABETH SUTTON 592.00 05/18/20 REFUND-CAMPS CANCELLED CITY BUILDINGS CLOSED 1890 11/20 AP 05/14/20 0394473 JENNIFER BARRY 160.00 05/18/20 REFUND-CAMPS CANCELLED CITY BUILDINGS CLOSED 1904 11/20 AP 05/14/20 0394493 RENU BANSAL 1,654.00 05/20/20 REFUND-CAMPS CANCELLED CITY BUILDINGS CLOSED 1890 11/20 AP 02/16/20 0394477 KAREN MARTIN 122.00 05/18/20 CITY BUILDINGS CLOSED REFUND-CLASSES CANCELLED ACCOUNT TOTAL 9,476.00 9,476.00 101-4511-414.72-99 OPERATING SUPPLIES / POSTAGE 1879 11/20 AP 05/12/20 0394460 CMRS-POC 316.90 05/15/20 POC#8031880-REPL.POSTAGE 02/18/20-05/12/20 ACCOUNT TOTAL 316.90 . 00 316.90 101-4511-414.85-01 UTILITIES / UTILITIES 1954 11/20 AP 05/11/20 0394511 CEDAR FALLS UTILITIES 6.71 05/28/20 UTILITIES THRU 5/11/20 1879 11/20 AP 04/13/20 0394458 CEDAR FALLS UTILITIES 2,786.38 05/15/20 UTILITIES THRU 04/13/20 ACCOUNT TOTAL 2,793.09 2,793.09 101-4511-414.89-14 MISCELLANEOUS SERVICES / REFUNDS 11/20 AP 04/30/20 0394506 THE CBE GROUP, INC. 21.20 05/22/20 DEBTOR#23939833-SIP KIDS ACCOUNT TOTAL 21.20 0.00 21.20 101-5521-415.72-01 OPERATING SUPPLIES / OPERATING SUPPLIES 1954 11/20 AP 05/11/20 0394511 CEDAR FALLS UTILITIES 65.45 05/28/20 UTILITIES THRU 5/11/20 1879 11/20 AP 04/13/20 0394458 CEDAR FALLS UTILITIES 163.20 05/15/20 UTILITIES THRU 04/13/20 . 00 ACCOUNT TOTAL 228.65 228.65

PREPARED 05/28/2020, 11:40:25 PROGRAM GM360L CITY OF CEDAR FALLS ACCOUNT ACTIVITY LISTING

PAGE 7 ACCOUNTING PERIOD 11/2020

	edar falls				
NBR NB	O ACCTGTRANSACTION R PER. CD DATE NUMBER	DESCRIPTION	DEBITS	CREDITS	CURRENT BALANCE
	GENERAL FUND -415.72-99 OPERATING SUPPLIES /	POSTAGE			
1879	11/20 AP 05/12/20 0394460	CMRS-POC	241.40		05/15/20
	POC#8031880-REPL.POSTAGE	02/18/20-05/12/20			
	ACCOUNT TOTAL		241.40	- 00	241.40
101	-415.83-05 TRANSPORTATION&EDUCAT	TON / TRAVEL (FOOD/MILEAGE/LOD)			
1954	11/20 AP 05/26/20 0394517 RMB:MEALS-FIREARMS TRNG.		21.09		05/28/20
	ACCOUNT TOTAL		21.09	00	21.09
101-5521 1879	-415.85-01 UTILITIES / UTILITIES 11/20 AP 04/13/20 0394458		1,507.61		05/15/20
1015	UTILITIES THRU 04/13/20		2,00,.01		
	ACCOUNT TOTAL		1,507.61	.00	1,507.61
	11,000011 101112		1,0001	227	_,
101-5521	-415.86-05 REPAIR & MAINTENANCE	/ FOULTPMENT REPAIRS			
1879	11/20 AP 04/13/20 0394458		104.60		05/15/20
	UTILITIES THRU 04/13/20				
	ACCOUNT TOTAL		104.60	. 00	104.60
	-433.72-01 OPERATING SUPPLIES /		- 1		/ /
1879	11/20 AP 05/12/20 0394460 POC#8031880-REPL.POSTAGE		3.00		05/15/20
		,,,,,			
	ACCOUNT TOTAL		3.00	00	3.00
	-433.85-01 UTILITIES / UTILITIES 11/20 AP 05/11/20 0394511		318.25		05/28/20
	UTILITIES THRU 5/11/20				
1879	11/20 AP 04/13/20 0394458 UTILITIES THRU 04/13/20	CEDAR FALLS UTILITIES	261.90		05/15/20
	ACCOUNT TOTAL		580.15	0.0	580.15
	ACCOUNT TOTAL		300.13	- 00	300.13
101-6616	-446.85-01 UTILITIES / UTILITIES				
1954	11/20 AP 05/11/20 0394511		5,096.97		05/28/20
1879	UTILITIES THRU 5/11/20 11/20 AP 04/13/20 0394458	CEDAR FALLS UTILITIES	1,351.36		05/15/20
10/3	UTILITIES THRU 04/13/20	CHEAR TABLE OTTOTTED	1,331.30		03/13/20
	ACCOUNT TOTAL		6,448.33	- 00	6,448.33
	110000111 1011111		-,		-,

PREPARED 05/28/2020, 11:40:25 ACCOUNT ACTIVITY LISTING

PROGRAM GM360L CITY OF CEDAR FALLS

PAGE 8 ACCOUNTING PERIOD 11/2020

CITY OF CEDA	R FALLS				
GROUP PO NBR NBR	ACCTGTRANSACTION PER. CD DATE NUMBER	DESCRIPTION	DEBITS	CREDITS	CURRENT BALANCE
FUND 101 GEN	ERAL FUND				
101-6623-42 1954	3.85-01 UTILITIES / UTILITIES 11/20 AP 05/11/20 0394511		308.50		05/28/20
1879	UTILITIES THRU 5/11/20 11/20 AP 04/13/20 0394458 UTILITIES THRU 04/13/20	CEDAR FALLS UTILITIES	818.31		05/15/20
	ACCOUNT TOTAL		1,126.81	. 00	1,126.81
101-6625-43	2.72-99 OPERATING SUPPLIES /	POSTAGE			
	11/20 AP 05/12/20 0394460 POC#8031880-REPL.POSTAGE	CMRS-POC 02/18/20-05/12/20	1,287.00		05/15/20
	ACCOUNT TOTAL		1,287.00	.00	1,287.00
	2,81-44 PROFESSIONAL SERVICES 11/20 AP 05/01/20 0394500	/ USGS RIVER GAUGE CENTURYLINK	63.00		05/22/20
1904	CEDAR RIVER GAUGE-APR-20 11/20 AP 04/01/20 0394486		55.00		05/20/20
	CEDAR RIVER GAUGE-MAR'20 ACCOUNT TOTAL		118.00	00	118.00
	110000111 101112		110100		220.00
1879	3.72-01 OPERATING SUPPLIES / 11/20 AP 05/12/20 0394460 POC#8031880-REPL.POSTAGE		166.15		05/15/20
	ACCOUNT TOTAL		166.15	.00	166.15
101-6633-42	3.85-01 UTILITIES / UTILITIES				
	11/20 AP 05/11/20 0394511 UTILITIES THRU 5/11/20	CEDAR FALLS UTILITIES	1,006.06		05/28/20
1879	11/20 AP 04/13/20 0394458 UTILITIES THRU 04/13/20	CEDAR FALLS UTILITIES	981.78		05/15/20
	ACCOUNT TOTAL		1,987.84	0.0	1,987.84
	FUND TOTAL		47,059.87	1,889.44	45,170.43
	INCREMENT FINANCING				
1928	7.50-05 TRANSFERS OUT / TRANS 11/20 AP 05/20/20 0394498 PROPERTY TAX PAYMENT		17,423.63		05/22/20
1928	11/20 AP 05/20/20 0394501 PROPERTY TAX PAYMENT	DEBT SERVICE	168,263.84		05/22/20

PAGE 9

ACCOUNTING PERIOD 11/2020

PREPARED 05/28/2020, 11:40:25 PROGRAM GM360L

ACCOUNT ACTIVITY LISTING

CITY OF CEDAR FALLS

GROUP PO ACCTG ----TRANSACTION----NBR NBR PER. CD DATE NUMBER DESCRIPTION DEBITS CREDITS POST DT ----FUND 203 TAX INCREMENT FINANCING 203-0000-487.50-05 TRANSFERS OUT / TRANSFERS - TIF continued ACCOUNT TOTAL 185,687.47 .00 185,687.47 FUND TOTAL 185,687.47 .00 185,687.47 FUND 206 STREET CONSTRUCTION FUND 206-6637-436.72-56 OPERATING SUPPLIES / FLOOD CONTROL 11/20 AP 05/11/20 0394511 CEDAR FALLS UTILITIES 110.52 05/28/20 UTILITIES THRU 5/11/20 110.52 . 00 110.52 ACCOUNT TOTAL 206-6637-436.72-99 OPERATING SUPPLIES / POSTAGE 40.45 05/15/20 1879 11/20 AP 05/12/20 0394460 CMRS-POC POC#8031880-REPL.POSTAGE 02/18/20-05/12/20 40.45 .00 40.45 ACCOUNT TOTAL 206-6637-436.85-01 UTILITIES / UTILITIES 05/28/20 1954 11/20 AP 05/11/20 0394511 CEDAR FALLS UTILITIES 68.85 UTILITIES THRU 5/11/20 1879 11/20 AP 04/13/20 0394458 CEDAR FALLS UTILITIES 2.213.87 05/15/20 UTILITIES THRU 04/13/20 ACCOUNT TOTAL 2.282.72 .00 2,282,72 206-6647-436.71-01 OFFICE SUPPLIES / OFFICE SUPPLIES 11/20 AP 05/12/20 0394460 CMRS-POC 18.65 05/15/20 1879 POC#8031880-REPL.POSTAGE 02/18/20-05/12/20 ACCOUNT TOTAL 18.65 . 00 18.65 206-6647-436.85-01 UTILITIES / UTILITIES 11/20 AP 05/11/20 0394511 CEDAR FALLS UTILITIES 689.58 05/28/20 UTILITIES THRU 5/11/20 1879 11/20 AP 04/13/20 0394458 CEDAR FALLS UTILITIES 2,398.53 05/15/20 UTILITIES THRU 04/13/20 ACCOUNT TOTAL 3,088.11 .00 3,088.11 FUND TOTAL 5,540.45 .00 5,540.45

PREPARED 05/28/2020, 11:40:25

PROGRAM GM360L

CITY OF CEDAR FALLS

PAGE 10 ACCOUNTING PERIOD 11/2020

CITI OF CE	DAK FALUS			
GROUP PO	ACCTGTRANSACTION			CURRENT
NBR NBF	R PER. CD DATE NUMBER DESCRIPTION	DEBITS	CREDITS	BALANCE
				POST DT
FUND 215 F	HOSPITAL FUND			
	POLICE BLOCK GRANT FUND			
	SECTION 8 HOUSING FUND			
	432.72-99 OPERATING SUPPLIES / POSTAGE	370.70		05/15/00
1879	11/20 AP 05/12/20 0036719 CMRS-POC POC#8031880-REPL.POSTAGE 02/18/20-05/12/20	370.70		05/15/20
	100#0001000 KHIH.100110H			
	ACCOUNT TOTAL	370.70	.00	370.70
217-2214-	432.89-61 MISCELLANEOUS SERVICES / HOUS.ASSIST PMTS-OCCUPIE	D		
1879	11/20 AP 05/01/20 0036721 MESQUITE HOUSING OFFICE	1,842.73		05/15/20
	MAY HAP-SAQUIELA MOORE			
1879	11/20 AP 05/01/20 0036720 GEELAN, JOSEPH N. HAP JUHL A-052020 RE-ISSUE CK# 36673	398.00		05/15/20
1879	HAP_JUHL A-052020 RE-ISSUE CK# 36673 11/20 AP 05/01/20 0036720 GEELAN, JOSEPH N.	233.00		05/15/20
20,7	HAP_BECKER T-052020 RE-ISSUE CK# 36673	235.00		00, -0, -0
1949	11/20 AP 05/01/20 0036673 GEELAN, JOSEPH N.		398.00	05/27/20
1949	VOID CHECK NEW AMOUNT HAP Juhl A 052020 11/20 AP 05/01/20 0036673 GEELAN, JOSEPH N.		467.00	05/27/20
1949	VOID CHECK-NEW AMOUNT HAP Davis K 052020		467.00	05/21/20
1949	11/20 AP 05/01/20 0036673 GEELAN, JOSEPH N.		233.00	05/27/20
	VOID CHECK-NEW AMOUNT HAP Becker T 052020			
	ACCOUNT TOTAL	2 473 73	1,098.00	1,375,73
	ACCOUNT TOTAL	2,473.73	1,000.00	1,3/52/5
	FUND TOTAL	2,844.43	1,098.00	1,746.43
FUND 223 C	OMMUNITY BLOCK GRANT			
	432.72-99 OPERATING SUPPLIES / POSTAGE			
1879	11/20 AP 05/12/20 0004570 CMRS-POC POC#8031880-REPL.POSTAGE 02/18/20-05/12/20	5.00		05/15/20
	POC#8031880-REPD, POSTAGE 02/18/20-05/12/20			
	ACCOUNT TOTAL	5.00	.00	5.00
222-2244	432.89-84 MISCELLANEOUS SERVICES / HOME PROGRAM			
1879	11/20 AP 05/06/20 0004571 DANIELS HOME IMPROVEMENT	7,425.00		05/15/20
	HOME:827 W.4TH STREET D.SHEPEK;90% OF #1			
	a cooling momar	5 405 00	0.0	7 405 33
	ACCOUNT TOTAL	7,425.00	.00	7,425.00
	FUND TOTAL	7,430.00	.00	7,430.00

ACCOUNT ACTIVITY LISTING

PREPARED 05/28/2020, 11:40:25 ACCOUNT ACTIVITY LISTING

PROGRAM GM360L CITY OF CEDAR FALLS

PAGE 11 ACCOUNTING PERIOD 11/2020

GROUP PO ACCTGTRANSACTION			CURRENT
NBR NBR PER. CD DATE NUMBER DESCRIPTION	DEBITS	CREDITS	BALANCE
FUND 224 TRUST & AGENCY FUND 242 STREET REPAIR FUND FUND 254 CABLE TV FUND 254-1088-431.72-01 OPERATING SUPPLIES / OPERATING SUPPLIES 1879 11/20 AP 05/12/20 0394460 CMRS-POC POC#8031880-REPL.POSTAGE 02/18/20-05/12/20	21.65		05/15/20
ACCOUNT TOTAL	21.65	.00	21.65
FUND TOTAL	21.65	. 00	21.65
FUND 258 PARKING FUND 258-5531-435.72-01 OPERATING SUPPLIES / OPERATING SUPPLIES 1954 11/20 AP 05/15/20 0394513 KEANU QUINN REFUND-OVERPAYMENT IZK455	37.00		05/28/20
ACCOUNT TOTAL	37.00	.00	37 00
258-5531-435.72-99 OPERATING SUPPLIES / POSTAGE 1879 11/20 AP 05/12/20 0394460 CMRS-POC POC#8031880-REPL.POSTAGE 02/18/20-05/12/20	43.00		05/15/20
ACCOUNT TOTAL	43.00	00	43.00
258-5531-435.86-01 REPAIR & MAINTENANCE / REPAIR & MAINTENANCE 1879 11/20 AP 04/13/20 0394458 CEDAR FALLS UTILITIES UTILITIES THRU 04/13/20	15.75		05/15/20
ACCOUNT TOTAL	15.75	:: 00	15.75
FUND TOTAL	95.75	₃ .00	95.75
FUND 261 TOURISM & VISITORS 261-2291-423.72-99 OPERATING SUPPLIES / POSTAGE 1879 11/20 AP 05/12/20 0394460 CMRS-POC POC#8031880-REPL.POSTAGE 02/18/20-05/12/20	311.35		05/15/20
ACCOUNT TOTAL	311.35	.00	311.35
261-2291-423.85-01 UTILITIES / UTILITIES 1879 11/20 AP 04/13/20 0394458 CEDAR FALLS UTILITIES UTILITIES THRU 04/13/20	710.44		05/15/20
ACCOUNT TOTAL	710.44	₂₄ 0 0	710.44

PAGE 12

ACCOUNTING PERIOD 11/2020

PREPARED 05/28/2020, 11:40:25 ACCOUNT ACTIVITY LISTING

PROGRAM GM360L

CITY OF CEDAR FALLS

GROUP PO ACCTG ----TRANSACTION----NBR NBR PER. CD DATE NUMBER DESCRIPTION DEBITS CREDITS BALANCE ----- POST DT ----FUND 261 TOURISM & VISITORS FUND TOTAL 1,021.79 .00 1,021.79 FUND 262 SENIOR SERVICES & COMM CT 262-1092-423.72-99 OPERATING SUPPLIES / POSTAGE 11/20 AP 05/12/20 0394460 CMRS-POC 1 00 05/15/20 1879 02/18/20-05/12/20 POC#8031880-REPL.POSTAGE 1.00 ...00 ACCOUNT TOTAL 1.00 262-1092-423.85-01 UTILITIES / UTILITIES 1879 11/20 AP 04/13/20 0394458 CEDAR FALLS UTILITIES 99.05 05/15/20 UTILITIES THRU 04/13/20 ACCOUNT TOTAL 99.05 . 00 99.05 FUND TOTAL 100.05 .00 100.05 FUND 291 POLICE FORFEITURE FUND FUND 292 POLICE RETIREMENT FUND FUND 293 FIRE RETIREMENT FUND FUND 294 LIBRARY RESERVE FUND 295 SOFTBALL PLAYER CAPITAL FUND 296 GOLF CAPITAL FUND 297 REC FACILITIES CAPITAL FUND 298 HEARST CAPITAL FUND 311 DEBT SERVICE FUND FUND 402 WASHINGTON PARK FUND FUND 404 FEMA FUND 405 FLOOD RESERVE FUND FUND 407 VISION IOWA PROJECT FUND 408 STREET IMPROVEMENT FUND FUND 430 2004 TIF BOND 430-1220-431.97-51 ADMINISTRATIVE SERVICES / TIF BOND PROJECTS 11/20 AP 05/18/20 0394468 BLACK HAWK CO.ABSTRACT 728,889,48 05/18/20 1890 PRKG, LOT IMPROV. 100 BLK. MAIN & STATE-PARCEL P & N 737,812.64 RIVER PLACE PROPERTIES, LC 05/27/20 1948 11/20 AP 04/20/20 0394420 VOID CHECK-NEW AMT & VEND MAIN & STATE STREETS 1948 11/20 AP 04/20/20 0394420 RIVER PLACE PROPERTIES, LC 1.00 05/27/20 VOID CHECK-NEW AMT & VEND LOT-MAIN & STATE STREETS ACCOUNT TOTAL 728,889.48 737,813.64 8,924.16-FUND TOTAL 728,889.48 737,813.64 8,924.16PREPARED 05/28/2020, 11:40:25 ACCOUNT ACTIVITY LISTING PAGE 13 ACCOUNTING PERIOD 11/2020

PROGRAM GM360L CITY OF CEDAR FALLS

GROUP PO ACCTGTRANSACTION NBR NBR PER. CD DATE NUMBER DESCRIPTION	DEBITS	CREDITS	CURRENT BALANCE
FUND 431 2014 BOND FUND 432 2003 BOND FUND 433 2001 TIF FUND 434 2000 BOND FUND 435 1999 TIF FUND 435 1999 TIF FUND 436 2012 BOND FUND 437 2018 BOND FUND 437 2018 BOND FUND 438 2020 BOND FUND FUND 439 2008 BOND FUND FUND 439 2008 BOND FUND FUND 443 CAPITAL PROJECTS 443-1220-431.94-33 CAPITAL PROJECTS / PROPERTY ACQUISITION			1031 <i>D</i> 1
1954 11/20 AP 05/11/20 0394511 CEDAR FALLS UTILITIES UTILITIES THRU 5/11/20	97.07		05/28/20
ACCOUNT TOTAL	97.07	.00	97.07
FUND TOTAL	97.07	00	97.07
FUND 472 PARKADE RENOVATION FUND 473 SIDEWALK ASSESSMENT FUND 483 ECONOMIC DEVELOPMENT FUND 484 ECONOMIC DEVELOPMENT LAND FUND 541 2018 STORM WATER BONDS FUND 544 2008 SEWER BONDS FUND 545 2006 SEWER BONDS FUND 546 SEWER IMPROVEMENT FUND FUND 547 SEWER RESERVE FUND FUND 548 1997 SEWER BOND FUND FUND 549 1992 SEWER BOND FUND FUND 551 REFUSE FUND FUND 551 REFUSE FUND 551-6675-436.72-99 OPERATING SUPPLIES / POSTAGE 1879 11/20 AP 05/12/20 0394460 CMRS-POC	73.80		05/15/20
POC#8031880-REPL. POSTAGE 02/18/20-05/12/20	73.00		05/15/20
ACCOUNT TOTAL	73.80	. 00	73.80
551-6685-436.72-99 OPERATING SUPPLIES / POSTAGE 1879	153.75		05/15/20
ACCOUNT TOTAL	153.75	.00	153.75
551-6685-436.85-01 UTILITIES / UTILITIES 1954	847.97		05/28/20
1879 11/20 AP 04/13/20 0394458 CEDAR FALLS UTILITIES	1,759.28		05/15/20

ACCOUNT ACTIVITY LISTING PREPARED 05/28/2020, 11:40:25

PROGRAM GM360L CITY OF CEDAR FALLS

PAGE 14 ACCOUNTING PERIOD 11/2020

CITY OF CEDAR FALLS				
GROUP PO ACCTGTRANSACTION NBR NBR PER. CD DATE NUMBER	DESCRIPTION	DEBITS	CREDITS	CURRENT BALANCE
FUND 551 REFUSE FUND 551-6685-436.85-01 UTILITIES / UTILITIES UTILITIES THRU 04/13/20		continued		
ACCOUNT TOTAL		2,607.25	.00	2,607.25
551-6685-436.86-34 REPAIR & MAINTENANCE / 1879 11/20 AP 04/13/20 0394458 UTILITIES THRU 04/13/20		5,603.33		05/15/20
ACCOUNT TOTAL		5,603.33	, 00	5,603.33
551-6685-436,87-02 RENTALS / MATERIAL DIS 1928 11/20 AP 05/15/20 0394497 LANDFILL SRV:5/1-5/15/20		24,476.27		05/22/20
ACCOUNT TOTAL		24,476.27	12 0 0	24,476.27
FUND TOTAL		32,914.40	::a 0 0	32,914.40
FUND 552 SEWER RENTAL FUND 552-6655-436.72-99 OPERATING SUPPLIES / P 1879 11/20 AP 05/12/20 0394460 POC#8031880-REPL.POSTAGE	CMRS-POC	20.50		05/15/20
ACCOUNT TOTAL		20.50	00	20.50
552-6655-436.85-01 UTILITIES / UTILITIES 1954 11/20 AP 05/11/20 0394511 UTILITIES THRU 5/11/20	CEDAR FALLS UTILITIES	4,460.68		05/28/20
1879 11/20 AP 04/13/20 0394458 UTILITIES THRU 04/13/20	CEDAR FALLS UTILITIES	6,532.44		05/15/20
ACCOUNT TOTAL		10,993.12	<u> </u>	10,993.12
552-6665-436.72-99 OPERATING SUPPLIES / P 1879 11/20 AP 05/12/20 0394460 POC#8031880-REPL.POSTAGE		33.80		05/15/20
ACCOUNT TOTAL		33.80	84 0 0	33.80
552-6665-436.85-01 UTILITIES / UTILITIES 1879 11/20 AP 04/13/20 0394458 UTILITIES THRU 04/13/20	CEDAR FALLS UTILITIES	11,584.39		05/15/20

PREPARED 05/28/2020, 11:40:25 ACCOUNT ACTIVITY LISTING

PROGRAM GM360L

CITY OF CEDAR FALLS

PAGE 15 ACCOUNTING PERIOD 11/2020

CITY OF CEDAR FALLS			
GROUP PO ACCTGTRANSACTION NBR NBR PER. CD DATE NUMBER DESCRIPTION	DEBITS	CREDITS	CURRENT BALANCE POST DT
FUND 552 SEWER RENTAL FUND 552-6665-436.85-01 UTILITIES / UTILITIES	continued		
ACCOUNT TOTAL	11,584.39	i: 0 0	11,584.39
552-6665-436.86-33 REPAIR & MAINTENANCE / SLUDGE REMOVAL 1928 11/20 AP 05/15/20 0394497 BLACK HAWK CO.LANDFILL LANDFILL SRV:5/1-5/15/20	73.09		05/22/20
ACCOUNT TOTAL	73.09	.00	73,09
552-6665-436.86-34 REPAIR & MAINTENANCE / BILLING & COLLECTING 1879	5,603.33		05/15/20
ACCOUNT TOTAL	5,603.33	.00	5,603.33
FUND TOTAL	28,308.23	.00	28,308.23
FUND 553 2004 SEWER BOND FUND 555 STORM WATER UTILITY 555-2230-432.72-01 OPERATING SUPPLIES / OPERATING SUPPLIES 1879 11/20 AP 05/12/20 0394460 CMRS-POC POC#8031880-REPL.POSTAGE 02/18/20-05/12/20	37.05		05/15/20
ACCOUNT TOTAL	37.05	00	37.05
555-2230-432.86-34 REPAIR & MAINTENANCE / BILLING & COLLECTING 1879 11/20 AP 04/13/20 0394458 CEDAR FALLS UTILITIES UTILITIES THRU 04/13/20	5,603.33		05/15/20
ACCOUNT TOTAL	5,603.33	. 00	5,603.33
FUND TOTAL	5,640.38	0.0	5,640.38
FUND 570 SEWER ASSESSMENT FUND 606 DATA PROCESSING FUND			
606-1078-441.72-01 OPERATING SUPPLIES / OPERATING SUPPLIES 1879 11/20 AP 05/12/20 0394460 CMRS-POC POC#8031880-REPL.POSTAGE 02/18/20-05/12/20	17.50		05/15/20
ACCOUNT TOTAL	17.50	S 00	17.50

PREPARED 05/28/2020, 11:40:25 PROGRAM GM360L

RMB:MAR. 2020 HEALTH SEV.

ACCOUNT TOTAL

ACCOUNT ACTIVITY LISTING

ACCOUNTING PERIOD 11/2020 CITY OF CEDAR FALLS . GROUP PO ACCTG ----TRANSACTION----NBR NBR PER. CD DATE NUMBER DESCRIPTION DEBITS CREDITS _____ POST DT ----FUND 606 DATA PROCESSING FUND 606-1078-441.81-43 PROFESSIONAL SERVICES / LIBRARY COMPUTER SERVICES 05/20/20 11/20 AP 05/10/20 0394485 CEDAR FALLS UTILITIES 15.00 LIBRARY DOMAIN NAME STATIC IP ADDRESS 15.00 w.00 ACCOUNT TOTAL 15.00 606-1078-441.82-10 COMMUNICATION / TELEPHONE HOLDING ACCOUNT 41.07 05/20/20 11/20 AP 05/06/20 0394495 U.S. CELLULAR 1904 CELL PHONE:5/6-6/5/20 1879 11/20 AP 05/01/20 0394459 CENTURYLINK 53.85 05/15/20 CITY PHONE SERV.-MAY'20 70.80 11/20 AP 05/01/20 0394459 CENTURYLINK 05/15/20 1879 CITY PHONE SERV. - MAY'20 1879 11/20 AP 04/19/20 0394465 VERIZON WIRELESS 960.38 05/15/20 WIRELESS SRV:4/20-5/19/20 ACCOUNT TOTAL 1,126.10 .00 1,126.10 606-1078-441.82-30 COMMUNICATION / FIBER OPTICS 11/20 AP 05/10/20 0394485 CEDAR FALLS UTILITIES 3,320.00 1904 05/20/20 FIBER POINT:4/11-5/10/20 ACCOUNT TOTAL 3,320.00 .00 3,320.00 FUND TOTAL 4,478.60 .00 4,478.60 FUND 680 HEALTH INSURANCE FUND FUND 681 HEALTH SEVERANCE 681-1902-457.51-10 INSURANCE / HEALTH SEVERANCE PAYMENTS 11/20 AP 05/27/20 0394515 LUX, JOSH 101.19 1954 05/28/20 RMB: HEALTH SEV. 1/2 MAY'20 11/20 AP 05/18/20 0394466 ANDERSON, ALETA L. 144.60 1890 05/18/20 RMB:APR. 2020 HEALTH SEV. MEDICARE-ALETA ANDERSON, ALETA L. 144.60 05/18/20 1890 11/20 AP 05/18/20 0394466 MEDICARE-RICHARD RMB:APR. 2020 HEALTH SEV. 1879 11/20 AP 05/14/20 0394463 LUX, JOSH 101.19 05/15/20 RMB: HEALTH SEV. 1/2 MAR'20 11/20 AP 05/14/20 0394463 1879 LUX, JOSH 101.19 05/15/20 RMB: HEALTH SEV. 1/2 APR'20 101.19 1879 11/20 AP 05/14/20 0394463 LUX, JOSH 05/15/20 RMB: HEALTH SEV. 1/2 APR'20 1879 11/20 AP 05/07/20 0394464 REGENOLD, SHARON K. 214.34 05/15/20

908.30

.00

908.30

ACCOUNT ACTIVITY LISTING PAGE 17 PREPARED 05/28/2020, 11:40:25 ACCOUNTING PERIOD 11/2020

PROGRAM GM360L CITY OF CEDAR FALLS

CITY OF CEDAR FALLS			
GROUP PO ACCTGTRANSACTION NBR NBR PER. CD DATE NUMBER DESCRIPTION	DEBITS	CREDITS	CURRENT BALANCE
FUND 681 HEALTH SEVERANCE FUND TOTAL	908.30	. 00	908.30
FUND 682 HEALTH INSURANCE - FIRE FUND 685 VEHICLE MAINTENANCE FUND FUND 686 PAYROLL FUND 686-0000-222.05-00 PAYROLL LIABILITY / OTHER DEDUCTIONS PAYABLE			
1906 11/20 AP 05/20/20 0394482 ADVANTAGE ADMINISTRATORS CAFETERIA PLAN:05/22/20	6,058.04		05/20/20
1906 11/20 AP 05/20/20 0394494 TEAMSTERS LOCAL #238 UNION DUES-MAY 2020	3,913.72		05/20/20
ACCOUNT TOTAL	9,971.76	- 00	9,971,76
FUND TOTAL	9,971.76	.00	9,971.76
FUND 687 WORKERS COMPENSATION FUND FUND 688 LTD INSURANCE FUND FUND 689 LIABILITY INSURANCE FUND FUND 724 TRUST & AGENCY			
724-0000-487.50-01 TRANSFERS OUT / TRANSFERS TO GENERAL FUND 1928 11/20 AP 05/20/20 0394502 GENERAL FUND PROPERTY TAX PAYMENT	111,588.25		05/22/20
ACCOUNT TOTAL	111,588.25	.00	111,588.25
FUND TOTAL	111,588.25	.,00	111,588.25
FUND 727 GREENWOOD CEMETERY P-CARE FUND 728 FAIRVIEW CEMETERY P-CARE FUND 729 HILLSIDE CEMETERY P-CARE FUND 790 FLOOD LETY			
GRAND TOTAL	1,172,597.93	740,801.08	431,796.85

Item 2.

Council Invoices for Council Meeting 06/01/20 ACCOUNT ACTIVITY LISTING PAGE 1

PREPARED 05/28/2020, 11:31:52 PROGRAM GM360L

CITY OF CEDAR FALLS

ACCOUNTING PERIOD 11/2020

GROUP PO NBR NBR	ACCTGTRANSACTION PER. CD DATE NUMBER		DEBITS	CREDITS	CURRENT BALANCE
FUND 101 GE	NERAL FUND				
101-1008-4	41.71-01 OFFICE SUPPLIES / OFF				
1905	12/20 AP 05/20/20 0000000 #9 WINDOW ENVELOPES	PARKADE PRINTER, INC.	62.32		05/28/20
1942	12/20 AP 05/12/20 0000000 NAME PLATE-L LOY	KIRK GROSS COMPANY	10.00		05/28/20
	ACCOUNT TOTAL		72.32	. 00	72.32
101-1028-4	41.71-01 OFFICE SUPPLIES / OFF	CICE SUPPLIES			
1905	12/20 AP 05/20/20 0000000 #9 WINDOW ENVELOPES	PARKADE PRINTER, INC.	132.99		05/28/20
1942	12/20 AP 05/12/20 0000000 DOT DASH NAME PLATES (5)		102.50		05/28/20
	ACCOUNT TOTAL		235.49	°4 0 0	235.49
101-1028-4 1905	41.81-50 PROFESSIONAL SERVICES 12/20 AP 05/10/20 0000000 PRE-EMPLOY.PHYS-APR'20	/ PRE-EMPLOYMENT PHYSICALS MERCYONE WATERLOO MEDICAL CEN	3,538.00		05/28/20
	ACCOUNT TOTAL		3,538.00	00	3,538.00
	41.81-56 PROFESSIONAL SERVICES 12/20 AP 05/26/20 0000000 MAKING 40 MASKS -CFPS 012020		100.00		05/28/20
1942	12/20 AP 05/26/20 0000000 MAKING 40 MASKS -CFPS	BECKY MCGARVEY	100.00		05/28/20
	12/20 AP 05/26/20 0000000 MAKING 60 MASKS -CFPS	DONNA FINLEY	100.00		05/28/20
	012020 12/20 AP 05/19/20 0000000 RESTOCK FIRST AID CABINET	CINTAS FIRST AID & SAFETY	25.37		05/28/20
	ACCOUNT TOTAL		325.37	00	325.37
	41.71-01 OFFICE SUPPLIES / OFF 12/20 AP 05/20/20 0000000 #9 WINDOW ENVELOPES		20.77		05/28/20
	ACCOUNT TOTAL		20.77	÷ 00	20.77
	41.81-29 PROFESSIONAL SERVICES 12/20 AP 06/01/20 0000000		3,900.00		05/28/20

ACCOUNTING PERIOD 11/2020

PREPARED 05/28/2020, 11:31:52 ACCOUNT ACTIVITY LISTING PROGRAM GM360L

CITY OF CEDAR FALLS

GROUP PO ACCTG ----TRANSACTION----DEBITS CREDITS NBR NBR PER. CD DATE NUMBER DESCRIPTION POST DT ----FUND 101 GENERAL FUND 101-1048-441.81-29 PROFESSIONAL SERVICES / LEGAL CONSULTANTS continued LEGAL SERVICES-JUN'20 2,600.00 1905 12/20 AP 06/01/20 0000000 SWISHER & COHRT, P.L.C. 05/28/20 LEGAL SERVICES-JUN'20 ACCOUNT TOTAL ..00 6,500.00 6.500.00 101-1048-441.81-30 PROFESSIONAL SERVICES / LEGAL-CODE ENFORCEMENT 12/20 AP 06/01/20 0000000 SWISHER & COHRT, P.L.C. 1,000.00 05/28/20 LEGAL SERVICES-JUN'20 ACCOUNT TOTAL 1,000.00 . 00 1.000.00 101-1048-441.81-51 PROFESSIONAL SERVICES / POST-EMPLOYMENT PHYSICALS 1905 12/20 AP 05/10/20 0000000 MERCYONE WATERLOO MEDICAL CEN 756.00 05/28/20 POST-EMPLOY.PHYS-APR'20 ACCOUNT TOTAL 756.00 .00 756.00 101-1118-441.71-01 OFFICE SUPPLIES / OFFICE SUPPLIES 12/20 AP 05/20/20 0000000 PARKADE PRINTER, INC. 1905 8.31 05/28/20 #9 WINDOW ENVELOPES ACCOUNT TOTAL 8.31 .00 8.31 101-1158-441.71-01 OFFICE SUPPLIES / OFFICE SUPPLIES 12/20 AP 05/20/20 0000000 PARKADE PRINTER, INC. 8.31 05/28/20 1905 #9 WINDOW ENVELOPES ACCOUNT TOTAL 8.31 .00 8.31 101-1199-441.72-19 OPERATING SUPPLIES / PRINTING 12/20 AP 05/15/20 0000000 COURIER LEGAL COMMUNICATIONS 389.19 05/28/20 1.905 5/4/20 CC MTG.MINS/BILLS 1905 12/20 AP 05/08/20 0000000 COURIER LEGAL COMMUNICATIONS 23.06 05/28/20 PH NTC-2020 CDBG SW INFIL 1905 12/20 AP 05/08/20 0000000 COURIER LEGAL COMMUNICATIONS 13.54 05/28/20 PH NTC-MJ HAZARD MITIGATI 12/20 AP 05/06/20 0000000 COURIER LEGAL COMMUNICATIONS 1905 44.11 05/28/20 PH NTC-GO BONDS-ECP 1905 12/20 AP 05/06/20 0000000 COURIER LEGAL COMMUNICATIONS 45.62 05/28/20 PH NTC-GO BONDS-GCP ACCOUNT TOTAL 515.52 . 00 515.52

05/28/20

200.00

- 00

PREPARED 05/28/2020, 11:31:52 ACCOUNT ACTIVITY LISTING PROGRAM GM360L

101-2235-412.83-04 TRANSPORTATION&EDUCATION / DUES & MEMBERSHIPS

ACCOUNT TOTAL

ARCHITECT RENEWAL-CASTLE

12/20 AP 05/20/20 0000000 IOWA PROFESSIONAL LICENSING B

ACCOUNTING PERIOD 11/2020 CITY OF CEDAR FALLS GROUP PO ACCTG ----TRANSACTION----DEBITS CREDITS NBR NBR PER. CD DATE NUMBER DESCRIPTION ---- POST DT ----FUND 101 GENERAL FUND 101-1199-441.81-07 PROFESSIONAL SERVICES / CF COMMUNITY FOUNDATION 12/20 AP 04/21/20 0000000 PROFESSIONAL OFFICE SERVICES 1,265.81 05/28/20 PRINT SPRING '20 CURRENTS . 00 ACCOUNT TOTAL 1,265.81 1,265.81 101-1199-441.81-09 PROFESSIONAL SERVICES / HUMAN RIGHTS COMMISSION 8.31 12/20 AP 05/20/20 0000000 PARKADE PRINTER, INC. 05/28/20 #9 WINDOW ENVELOPES .00 ACCOUNT TOTAL 8.31 8.31 101-2205-432.72-19 OPERATING SUPPLIES / PRINTING 1905 12/20 AP 05/20/20 0000000 PARKADE PRINTER, INC. 20.77 05/28/20 #9 WINDOW ENVELOPES ACCOUNT TOTAL 20.77 .00 20.77 101-2235-412.71-01 OFFICE SUPPLIES / OFFICE SUPPLIES 12/20 AP 05/21/20 0000000 PROFESSIONAL LAWN CARE, LLC 47.50 05/28/20 CODE ENF.MOW-1018 MAIN ST 1947 12/20 AP 05/21/20 0000000 PROFESSIONAL LAWN CARE, LLC 190.00 05/28/20 CODE E.MOW-8702UNIVERSITY 12/20 AP 05/20/20 0000000 PARKADE PRINTER, INC. 1905 12,46 05/28/20 #9 WINDOW ENVELOPES ACCOUNT TOTAL 249.96 . 00 249.96 101-2235-412.72-19 OPERATING SUPPLIES / PRINTING 12/20 AP 05/15/20 0000000 PARKADE PRINTER, INC. 125.00 05/28/20 1921 BLDG SEWER MEASURE CARDS . 00 125.00 125.00 ACCOUNT TOTAL 101-2235-412.72-60 OPERATING SUPPLIES / SAFETY SUPPLIES 1905 12/20 AP 05/19/20 0000000 CINTAS FIRST AID & SAFETY 4.21 05/28/20 RESTOCK FIRST AID CABINET ACCOUNT TOTAL 4.21 - 00 4,21

200.00

200.00

ACCOUNT ACTIVITY LISTING PREPARED 05/28/2020, 11:31:52

PAGE 4 PROGRAM GM360L ACCOUNTING PERIOD 11/2020 CITY OF CEDAR FALLS GROUP PO ACCTG ----TRANSACTION----CURRENT NBR NBR PER. CD DATE NUMBER DESCRIPTION DEBITS CREDITS BALANCE FU

NBR NBR	PER. CD DATE NUMBER	DESCRIPTION	DEBITS	CREDITS	BALANCE
	************************				POST DT
101-2245-	ENERAL FUND 442.72-19 OPERATING SUPPLIES / 12/20 AP 05/20/20 0000000		41.55		05/28/20
	#9 WINDOW ENVELOPES				
	ACCOUNT TOTAL		41.55	.00	41.55
	423.72-30 OPERATING SUPPLIES / 12/20 AP 05/13/20 0000000 FIRE EXTINUIGHER ANNUAL	PROSHIELD FIRE & SECURITY	355.50		05/28/20
	ACCOUNT TOTAL		355.50	.00	355.50
101-2253- 1912		/ MAINTENANCE & UPKEEP AIRE SERV.OF THE CEDAR VALLEY REPLACEMENT	1,084.70		05/28/20
	ACCOUNT TOTAL		1,084.70	.00	1,084.70
101-2253-4 1912	423.86-31 REPAIR & MAINTENANCE 12/20 AP 05/04/20 0000000		8.98		05/28/20
1912	O-RINGS 12/20 AP 04/28/20 0000000		2,403.82		05/28/20
1912	PA SYSTEM INSTALLATION 12/20 AP 03/05/20 0000000	BALANCE - FALLS CEC	1,597.57		05/28/20
	PA SYSTEM INSTALLATION	FALLS			
	ACCOUNT TOTAL		4,010.37	· 00	4,010.37
	414.71-01 OFFICE SUPPLIES / OFF 12/20 AP 05/20/20 0000000 #9 WINDOW ENVELOPES		12.46		05/28/20
	ACCOUNT TOTAL		12.46	. 00	12.46
101-4511-4 1931	414.72-02 OPERATING SUPPLIES / 12/20 AP 05/18/20 0000000 TOWELS;MATS-PSS BUILDING		21.00		05/28/20
	ACCOUNT TOTAL		21.00	a 00	21.00
101-4511-4 1931	414.72-04 OPERATING SUPPLIES / 12/20 AP 05/20/20 0000000 SCBA FACEMASK NAMEPLATES		54.00		05/28/20
	ACCOUNT TOTAL		54.00	⊚ 00	54.00

CITY OF CEDAR FALLS

PREPARED 05/28/2020, 11:31:52 ACCOUNT ACTIVITY LISTING PAGE 5 ACCOUNTING PERIOD 11/2020 PROGRAM GM360L _______ GROUP PO ACCTG ----TRANSACTION----DEBITS CREDITS BALANCE NBR NBR PER. CD DATE NUMBER DESCRIPTION POST DT ----FUND 101 GENERAL FUND /20

	EMERAL FUND 414.72-11 OPERATING SUPPLIES / 12/20 AP 04/24/20 0000000 MEMBERSHIP-TIM SMITH	DUES, BOOKS, MAGAZINES INTERNTL.ASSOC-ARSON INVESTIG 04/01/20-04/01/21	100.00		05/28/20
	ACCOUNT TOTAL		100.00	.00	100.00
101-4511- 1931	414.72-19 OPERATING SUPPLIES / 12/20 AP 05/18/20 0000000 CFFR CALENDAR CARDS		139.00		05/28/20
	ACCOUNT TOTAL		139.00	00	139.00
101-4511-	414.73-10 OTHER SUPPLIES / HEA	DOMARTER SUPPLIES			
1931	12/20 AP 05/15/20 0000000 WEED KILLER	O'DONNELL ACE HARDWARE	10.69		05/28/20
1936	12/20 AP 04/20/20 0000000 PROPANE REFILL-PSS BLDG.	FAREWAY STORES INC. #190	8.49		05/28/20
	ACCOUNT TOTAL		19.18	.00	19.18
101-4511-	414.83-06 TRANSPORTATION&EDUCA				
1931	12/20 AP 05/18/20 0000000 BLS HEALTHCARE CARDS-2	UNIV.OF IOWA HOSPITALS-CLINIC LENOX; MANTERNACH	16.00		05/28/20
	ACCOUNT TOTAL		16.00	sa 00	16.00
101-5521-	415.71-01 OFFICE SUPPLIES / OF:	FICE SUPPLIES			
1905	12/20 AP 05/20/20 0000000 #9 WINDOW ENVELOPES	PARKADE PRINTER, INC.	8.31		05/28/20
	ACCOUNT TOTAL		8.31	00	8.31
101-5521-	415.72-01 OPERATING SUPPLIES /	OPERATING SUPPLIES			
1931	12/20 AP 05/18/20 0000000 TOWELS:MATS-PSS BUILDING	CITY LAUNDERING CO.	21.00		05/28/20
1936	12/20 AP 05/04/20 0000000 KEYS FOR PD #20-NEW CAR	POLK'S LOCK SERVICE, INC.	5.00		05/28/20
1936	12/20 AP 04/20/20 0000000 PROPANE REFILL-PSS BLDG.	FAREWAY STORES INC. #190	8.50		05/28/20
1936	12/20 AP 03/17/20 0000000 NAMETAGS-54-MAILBOXES	GIBSON SPECIALTY CO. LOCKERS/DUTY & FIRE BAGS	229.50		05/28/20
	ACCOUNT TOTAL		264.00	0.0	264.00

PREPARED 05/28/2020, 11:31:52 ACCOUNT ACTIVITY LISTING PAGE 6
PROGRAM GM360L ACCOUNTING PERIOD 11/2020

PROGRAM GM360L CITY OF CEDAR FALLS

NBR NE		DESCRIPTION	DEBITS	CREDITS	CURRENT BALANCE POST DT
	GENERAL FUND				
	L-415.72-20 OPERATING SUPPLIES / O 12/20 AP 05/11/20 0000000 MOURNING BANDS		68.98		05/28/20
	ACCOUNT TOTAL		68.98	.00	68.98
101-5521	L-415.83-04 TRANSPORTATION&EDUCATION	ON / DUES & MEMBERSHIPS			
1936		SECRETARY, STATE OF IOWA	30.00		05/28/20
1936	NOTARY APPLA. HANCOCK 12/20 AP 05/15/20 0000000 NOTARY APPLL. REIMERS	SECRETARY, STATE OF IOWA	30.00		05/28/20
	ACCOUNT TOTAL		60.00	. 00	60.00
101-5521	L-415.83-06 TRANSPORTATION&EDUCATION	ON / EDUCATION			
1936		IA.STATE SHERIFFS' & DEPUTIES	25.00		05/28/20
1936	REG:REG.TRNGKARI REA 12/20 AP 05/06/20 0000000 REG:REG.TRNGM.HAISLET	WATERLOO IA.STATE SHERIFFS' & DEPUTIES WATERLOO	25.00		05/28/20
1936		IA.STATE SHERIFFS' & DEPUTIES WATERLOO	25.00		05/28/20
1936	12/20 AP 05/06/20 0000000 REG:REG.TRNGB.HEUER	IA.STATE SHERIFFS' & DEPUTIES WATERLOO	25.00		05/28/20
1936	12/20 AP 03/09/20 0000000 BLS HEALTHCARE CARDS-8	UNIV.OF IOWA HOSPITALS-CLINIC	64.00		05/28/20
	ACCOUNT TOTAL		164.00	· 00	164.00
101-5521	-425.81-20 PROFESSIONAL SERVICES	/ HIMANE SOCIETY			
1936	12/20 AP 05/01/20 0000000 NNIMAL CALLS;4/1-4/30/20		6,000.00		05/28/20
	ACCOUNT TOTAL		6,000.00	≥ 00	6,000.00
101-6613	3-433.72-01 OPERATING SUPPLIES / O	PERATING SUPPLIES			
1930	12/20 AP 05/15/20 0000000 0 PALLET RETURNS	DLESON SOD COMPANY		30.00	05/28/20
1930	12/20 AP 05/12/20 0000000 (SOD FOR GRAVES	DLESON SOD COMPANY	230.00		05/28/20
1930	12/20 AP 04/30/20 0000000 1 PARTS &EXPENSES 4-30-2020	NAPA AUTO PARTS	139.98		05/28/20
	ACCOUNT TOTAL		369.98	30.00	339,98

101-6616-446.72-01 OPERATING SUPPLIES / OPERATING SUPPLIES

ACCOUNTING PERIOD 11/2020

PREPARED 05/28/2020. 11:31:52 ACCOUNT ACTIVITY LISTING PROGRAM GM360L

CITY OF CEDAR FALLS

GROUP PO ACCTG ----TRANSACTION----NBR NBR PER. CD DATE NUMBER DESCRIPTION DEBITS CREDITS POST DT ----FUND 101 GENERAL FUND 101-6616-446.72-01 OPERATING SUPPLIES / OPERATING SUPPLIES continued 12/20 AP 05/18/20 0000000 MARTIN BROS.DISTRIBUTING 70.72 05/28/20 SANITIZER REC CENTER PROJECT#: 012020 12/20 AP 05/14/20 0000000 MARTIN BROS.DISTRIBUTING 1903 592.85 05/28/20 JANITORIAL SUPPLIES PROJECT#: 062506 1903 12/20 AP 05/14/20 0000000 MARTIN BROS.DISTRIBUTING 612.42 05/28/20 JANITORIAL SUPPLIES PROJECT#: 062507 1903 12/20 AP 05/14/20 0000000 MARTIN BROS.DISTRIBUTING 75.67 05/28/20 JANITORIAL SUPPLIES PROJECT#: 062510 1903 12/20 AP 05/14/20 0000000 MARTIN BROS.DISTRIBUTING 305.43 05/28/20 JANITORIAL SUPPLIES PROJECT#: 062511 1893 12/20 AP 05/07/20 0000000 CONTINENTAL RESEARCH CORP. 249.12 05/28/20 DISINFECTANT /REC CENTER COVID PROJECT#: 012020 12/20 AP 04/30/20 0000000 NAPA AUTO PARTS 702.15 05/28/20 1930 PARTS & EXPENSES 4/30/20 12/20 AP 04/30/20 0000000 NAPA AUTO PARTS 1930 359.33 05/28/20 PARTS & EXPENSES 4/30/20 PROJECT#: 012020 ACCOUNT TOTAL 2.967.69 - 00 2.967.69 101-6616-446.73-06 OTHER SUPPLIES / BUILDING REPAIR 12/20 AP 05/15/20 0000000 MENARDS-CEDAR FALLS 19.62 05/28/20 1930 STANDS 062507 REC CTR BRACKET WELLNESS BARRIER PROJECT#: 012020 12/20 AP 05/15/20 0000000 MENARDS-CEDAR FALLS 1930 19.62 05/28/20 BRACKET WELLNESS BARRIER STANDS 062507 REC CTR PROJECT#: 012020 1930 12/20 AP 05/14/20 0000000 MENARDS-CEDAR FALLS 106.04 05/28/20 MATERIALS FOR WELLNESS BARRIER SCREENS REC CTR PROJECT#: 012020 12/20 AP 05/14/20 0000000 MENARDS-CEDAR FALLS 1930 6.98 05/28/20 SCREWS PROJECT#: 062507 1903 12/20 AP 05/12/20 0000000 MENARDS-CEDAR FALLS 25.52 05/28/20 LUMBER FOR STANDS PROJECT#: 062501 1903 12/20 AP 05/08/20 0000000 MENARDS-CEDAR FALLS 11.66 05/28/20 ADHESIVE FOR WELLNESS BARRIERS COVID CITY HALL PROJECT#: 012020 12/20 AP 05/08/20 0000000 MENARDS-CEDAR FALLS 26.76 05/28/20 1903 BRACKETS FOR WELLNESS BARRIERS COVID CITY HALL PROJECT#: 012020

PREPARED 05/28/2020, 11:31:52 ACCOUNT ACTIVITY LISTING

PROGRAM GM360L CITY OF CEDAR FALLS

PAGE 8 ACCOUNTING PERIOD 11/2020

NBR N	IBR	PER	CD	DATE	ACTION NUMBER	DESCRIPTION	DEBITS	CREDITS	CURRENT BALANCE
									1001 21
UND 101	GEN	ERAL FU	ND	ם מנוסס	TTEC / BUTT	DING DEDATE	continued		
1893	.6-44	12/20	OIHE OP OS	/07/20	00000000 PIE2 \ BOII	DING REPAIR ARTISAN CEILING SYSTEMS AND	297.03		05/28/20
		CEILING							
	T#:	06:	2503						25/22/22
1903		12/20	AP 05	/06/20	0000000	MENARDS-CEDAR FALLS BARRIERS COVID CITY HALL	91.98		05/28/20
PROJEC		01:		ADRES	LVE	BARRIERS COVID CITI HADD			
1110020	- 11 -	0.2.							
				ACC	LATOT TOUC		605.21	⊛ 00	605.21
						/ PEST CONTROL			05/00/00
1930		12/20 I PEST COI			0000000	PLUNKETT'S PEST CONTROL, INC	40.00		05/28/20
PROJEC		06:							
1930	,			/13/20	0000000	PLUNKETT'S PEST CONTROL, INC	40.00		05/28/20
		PEST CO							
PROJEC 1903	- 11	063		100100	0000000	PLUNKETT'S PEST CONTROL, INC	168.50		05/28/20
1903		PEST COI			0000000	PLONKETT'S PEST CONTROL, INC	166.50		03/20/20
PROJEC		06:							
1903					0000000	PLUNKETT'S PEST CONTROL, INC	25.00		05/28/20
PROJEC		PEST COI	NTROL 2505						
1903				/06/20	0000000	PLUNKETT'S PEST CONTROL, INC	15.00		05/28/20
		PEST CO							
PROJEC				/02/20	0000000	PLUNKETT'S PEST CONTROL, INC	15.00		05/28/20
1303		PEST COI			0000000	PLONKETT'S PEST CONTROL, INC	15.00		03/20/20
PROJEC		062							
				P 000	OUNT TOTAL		303.50	.00	303.50
				ACC	JUNI TOTAL		303.50		303.30
						/ BUILDINGS & GROUNDS CITY LAUNDERING CO.	40.00		05/28/20
1930		MATS PUR	BLIC	WORKS					03/20/20
1893					0000000	HAWKEYE ALARM & SIGNAL CO.	550.00		05/28/20
220 120		ALARM MO		RING					
PROJEC	Ή:	062	2501						
				ACC	OUNT TOTAL		590.00	.00	590.00
101-661	6-44	6.86-14	REPA	IR & M	AINTENANCE	/ MECH EQUIPMENT SERVICING			
						AIRE SERV.OF THE CEDAR VALLEY	830.33		05/28/20
BB0 75.5		HVAC SEI							
5KOJEC,	T.#:	062	2508						
				ACC	OUNT TOTAL		830.33	00	830.33

ACCOUNTING PERIOD 11/2020

PREPARED 05/28/2020, 11:31:52 ACCOUNT ACTIVITY LISTING

PROGRAM GM360L

CITY OF CEDAR FALLS

GROUP PO ACCTG ----TRANSACTION----DEBITS CREDITS NBR NBR PER. CD DATE NUMBER DESCRIPTION POST DT ---FUND 101 GENERAL FUND 101-6625-432.71-01 OFFICE SUPPLIES / OFFICE SUPPLIES 12/20 AP 05/20/20 0000000 PARKADE PRINTER, INC. 12.46 05/28/20 #9 WINDOW ENVELOPES 165.00 12/20 AP 05/18/20 0000000 PARKADE PRINTER, INC. 05/28/20 1894 #10 REGULAR ENVELOPES DEPT OF PW ENGR DIVISION .00 177.46 177.46 ACCOUNT TOTAL 101-6625-432.72-60 OPERATING SUPPLIES / SAFETY SUPPLIES 12/20 AP 05/19/20 0000000 CINTAS FIRST AID & SAFETY 05/28/20 1905 4.21 RESTOCK FIRST AID CABINET 12/20 AP 04/27/20 0000000 VAN METER, INC. 170.00 05/28/20 1894 (20) HARD HATS 174.21 174.21 ACCOUNT TOTAL 101-6625-432.81-44 PROFESSIONAL SERVICES / USGS RIVER GAUGE 10.24 05/28/20 1942 12/20 AP 05/21/20 0000000 MIDAMERICAN ENERGY FINCHFORD RIVER GAUGE 4/24/20-5/21/20 10.24 . 00 ACCOUNT TOTAL 10.24 101-6633-423.72-01 OPERATING SUPPLIES / OPERATING SUPPLIES 05/28/20 1930 12/20 AP 05/28/20 0000000 POLK'S LOCK SERVICE, INC. 5.61 KEYS 17.38 1930 12/20 AP 05/22/20 0000000 O'DONNELL ACE HARDWARE 05/28/20 POLE CAP CLEANING SUP VET PARK STAINLESS FLAG 45.76 1930 12/20 AP 05/21/20 0000000 O'DONNELL ACE HARDWARE 05/28/20 PLUMBING PARTS LOOKOUT PARK 73.95 05/28/20 1930 12/20 AP 05/20/20 0000000 STOKES WELDING NEW BAR FOR CHAINSAW 1930 12/20 AP 05/19/20 0000000 BUILDERS SELECT LLC 11.98 05/28/20 CONCRETE MIX GRAFFITI REPAIR 8.97 05/28/20 1893 12/20 AP 05/14/20 0000000 BUILDERS SELECT LLC CONSTRUCTION ADHESIVE 1903 12/20 AP 05/14/20 0000000 MILLER FENCE CO., INC. 509.99 05/28/20 FLAGS 1930 12/20 AP 05/14/20 0000000 BENTON'S READY MIX CONCRETE. 392.00 05/28/20 TRAIL REPAIR FLOW AND BACK FILL 1930 12/20 AP 05/14/20 0000000 O'DONNELL ACE HARDWARE 54.66 05/28/20 HOSE REPAIR 1903 12/20 AP 05/13/20 0000000 STOKES WELDING 35.92 05/28/20 MOWER DECK BOLTS 12/20 AP 05/08/20 0000000 BENTON'S READY MIX CONCRETE, 1893 361.25 05/28/20 CONCRETE-ISLAND PARK VB NETS 1893 12/20 AP 05/07/20 0000000 BENTON'S READY MIX CONCRETE, 249.00 05/28/20 CONCRETE-GAS TANK PAD PRO SHOP

ACCOUNTING PERIOD 11/2020

ACCOUNT ACTIVITY LISTING

PREPARED 05/28/2020, 11:31:52 PROGRAM GM360L

CITY OF CEDAR FALLS

GROUP PO ACCTG ----TRANSACTION----NBR NBR PER. CD DATE NUMBER DESCRIPTION POST DT ----FUND 101 GENERAL FUND FUND 101 GENERAL FUND
101-6633-423.72-01 OPERATING SUPPLIES / OPERATING SUPPLIES continued 05/28/20 12/20 AP 04/30/20 0000000 NAPA AUTO PARTS 3,942.91 PARTS & EXPENSES 4/30/20 12/20 AP 04/30/20 0000000 POLK'S LOCK SERVICE, INC. 1930 15.00 05/28/20 ACCOUNT TOTAL 5,724.38 .00 5,724 38 39,026.20 FUND TOTAL 30.00 38,996.20 FUND 203 TAX INCREMENT FINANCING FUND 206 STREET CONSTRUCTION FUND 206-6637-436173-05 OTHER SUPPLIES / OPERATING EQUIPMENT 05/28/20 12/20 AP 05/14/20 0000000 CRITEX LLC 2,700.00 1893 MANHOLE REHAB RENTAL .00 2,700.00 ACCOUNT TOTAL 2.700.00 206-6637-436.73-32 OTHER SUPPLIES / STREETS 12/20 AP 05/16/20 0000000 ASPRO, INC. 184.80 05/28/20 1930 HOT MIX ASPHALT 12/20 AP 05/14/20 0000000 GIERKE-ROBINSON COMPANY, INC. 05/28/20 28.00 1893 CONCRETE CURE 12/20 AP 05/14/20 0000000 BITUMINOUS MATERIALS & SUPPLY 368.01 05/28/20 1930 CRS-2 EMULSION 1893 12/20 AP 05/09/20 0000000 ASPRO, INC. 2,911.92 05/28/20 UNION ROAD ASPHALT PATCH 12/20 AP 05/08/20 0000000 STETSON BUILDING PRODUCTS LLC 990.00 05/28/20 1930 REBAR DOWELS 1893 12/20 AP 05/04/20 0000000 BENTON'S READY MIX CONCRETE, 595.00 05/28/20 PATCH 400 BLK WASHINGTON CONCRETE FOR STREET BMC AGGREGATES L.C. 509.21 05/28/20 1893 12/20 AP 04/30/20 0000000 3/8 CHIPS FOR SPRAY PATCHER BMC AGGREGATES L.C. 1,989.76 05/28/20 1893 12/20 AP 04/30/20 0000000 FOR STOCK ROADSTONE AND CLEAN ROCK 1930 12/20 AP 04/30/20 0000000 NAPA AUTO PARTS 231.47 05/28/20 PARTS & EXPENSES 4/30/20 BITUMINOUS MATERIALS & SUPPLY 739.15 05/28/20 1893 12/20 AP 04/29/20 0000000 CRS-2 EMUSLION SPRAY PATCH 8,547.32 .00 8,547.32 ACCOUNT TOTAL 206-6647-436.72-01 OPERATING SUPPLIES / OPERATING SUPPLIES 12/20 AP 05/19/20 0000000 BLACKBURN MFG. CO. 192.92 05/28/20 1930 LOCATE FLAGS 12/20 AP 05/15/20 0000000 ECHO GROUP, INC. 115.08 05/28/20 1930

ACCOUNTING PERIOD 11/2020

ACCOUNT ACTIVITY LISTING PREPARED 05/28/2020, 11:31:52

FUND TOTAL

PROGRAM GM360L

CITY OF CEDAR FALLS

....... GROUP PO ACCTG ----TRANSACTION----NBR NBR PER. CD DATE NUMBER DESCRIPTION DEBITS CREDITS BALANCE POST DT ---FUND 206 STREET CONSTRUCTION FUND 206-6647-436.72-01 OPERATING SUPPLIES / OPERATING SUPPLIES continued ELECTRICAL TAPE 12/20 AP 05/11/20 0000000 ECHO GROUP, INC. 05/28/20 77.66 1930 ELECTRICAL SUPPLIES 166.04 05/28/20 12/20 AP 05/08/20 0000000 ECHO GROUP, INC. 1930 ELECTRICAL SUPPLIES 05/28/20 55.95 1930 12/20 AP 04/30/20 0000000 NAPA AUTO PARTS PARTS & EXPENSES 4/30/20 .00 607.65 607.65 ACCOUNT TOTAL 206-6647-436.72-16 OPERATING SUPPLIES / TOOLS 05/28/20 60.00 1930 12/20 AP 05/14/20 0000000 ECHO GROUP, INC. TOOLS 60.00 . 00 ACCOUNT TOTAL 60.00 206-6647-436.72-62 OPERATING SUPPLIES / PAINT 12/20 AP 05/13/20 0000000 DIAMOND VOGEL PAINT - #64/#55 305.70 05/28/20 1893 TRAFFIC PAINT 05/28/20 1893 12/20 AP 05/12/20 0000000 DIAMOND VOGEL PAINT - #64/#55 260.70 TRAFFIC PAINT 12/20 AP 05/12/20 0000000 DIAMOND VOGEL PAINT - #64/#55 173.80 05/28/20 1893 TRAFFIC PAINT 740.20 .00 740.20 ACCOUNT TOTAL 206-6647-436.73-12 OTHER SUPPLIES / TRAFFIC SIGNALS 05/28/20 1903 12/20 AP 05/08/20 0000000 TRAFFIC CONTROL CORPORATION 1,240.00 POLES FOR TRAFFIC SIGNAL .00 1,240.00 ACCOUNT TOTAL 1,240.00 206-6647-436.92-01 STRUCTURE IMPROV & BLDGS / STRUCTURE IMPROV & BLDGS 11,896.55 05/28/20 12/20 AP 04/30/20 0000000 EZ-LINER PAINT MACHINE REBUILD .00 11,896.55 ACCOUNT TOTAL 11,896.55

25,791.72

.00

25,791.72

ACCOUNTING PERIOD 11/2020

ACCOUNT ACTIVITY LISTING PREPARED 05/28/2020, 11:31:52

PROGRAM GM360L

CITY OF CEDAR FALLS

GROUP PO ACCTG ----TRANSACTION----DEBITS CREDITS NBR NBR PER. CD DATE NUMBER DESCRIPTION POST DT ----FUND 215 HOSPITAL FUND FUND 216 POLICE BLOCK GRANT FUND FUND 217 SECTION 8 HOUSING FUND 217-2214-432.72-01 OPERATING SUPPLIES / OPERATING SUPPLIES 20.77 05/28/20 12/20 AP 05/20/20 0000000 PARKADE PRINTER, INC. #9 WINDOW ENVELOPES 20.77 20.77 ACCOUNT TOTAL .00 20.77 20.77 FUND TOTAL FUND 223 COMMUNITY BLOCK GRANT 223-2224-432.72-19 OPERATING SUPPLIES / PRINTING 8.31 05/28/20 12/20 AP 05/20/20 0000000 PARKADE PRINTER, INC. #9 WINDOW ENVELOPES 8.31 ...00 8.31 ACCOUNT TOTAL 223-2224-432.81-01 PROFESSIONAL SERVICES / PROFESSIONAL SERVICES 12/20 AP 04/30/20 0000000 IOWA NORTHLAND REGIONAL CO. O 444.34 05/28/20 1921 ENTITLEMENT SEWER LINING APRIL EXPENSES 12/20 AP 04/30/20 0000000 IOWA NORTHLAND REGIONAL CO. O 05/28/20 491.37 1921 APRIL EXPENSES ENTITLEMENT DB SIDEWALKS 1,255.56 05/28/20 1921 12/20 AP 04/30/20 0000000 IOWA NORTHLAND REGIONAL CO. O APRIL EXPENSES ENTITLEMENT PLAN REPORT 12/20 AP 04/30/20 0000000 IOWA NORTHLAND REGIONAL CO. O 279.81 05/28/20 1921 ENTITLEMENT AGENCY AWARD APRIL EXPENSES 2,471.08 .00 2,471,08 ACCOUNT TOTAL 223-2234-432.81-01 PROFESSIONAL SERVICES / PROFESSIONAL SERVICES 1921 12/20 AP 04/30/20 0000000 IOWA NORTHLAND REGIONAL CO. O 2,050.98 05/28/20 APRIL EXPENSES ENTITLEMENT SF REHAB TA ACCOUNT TOTAL 2,050.98 .00 2,050.98 223-2244-432.89-84 MISCELLANEOUS SERVICES / HOME PROGRAM 12/20 AP 04/30/20 0000000 IOWA NORTHLAND REGIONAL CO. O 211.93 05/28/20 1921 ENTITLEMENT HOME REHAB APRIL EXPENSES ACCOUNT TOTAL 211.93 .00 211.93 .00 FUND TOTAL 4,742.30 4,742.30

PREPARED 05/28/2020, 11:31:52

PROGRAM GM360L CITY OF CEDAR FALLS

PAGE 13 ACCOUNT ACTIVITY LISTING ACCOUNTING PERIOD 11/2020

CITY OF CEDAR FALLS			
GROUP PO ACCTGTRANSACTION NBR NBR PER. CD DATE NUMBER DESCRIPTION	DERITS	CPENITS	CURRENT
			1001 21 062
FUND 224 TRUST & AGENCY FUND 242 STREET REPAIR FUND			
242-1240-431.92-44 STRUCTURE IMPROV & BLDGS / STREET RECONSTRUCTION 1894	102,052.73		05/28/20
PROJECT#: 023185 1894 12/20 AP 05/14/20 0000000 PETERSON CONTRACTORS 3153-2019 STREET CONST. PROJECT#: 023153	32,288.60		05/28/20
ACCOUNT TOTAL	134,341.33	.,00	134,341.33
242-1240-431.92-91 ADMINISTRATIVE SERVICES / STRUCTURE IMPROV & BLDGS 1894 12/20 AP 05/15/20 0000000 PETERSON CONTRACTORS 3196-12TH ST.RECONSTRUCT.	49,155.85		05/28/20
PROJECT#: 023196 1894	45,989.02		05/28/20
ACCOUNT TOTAL	95,144.87	.00	95,144.87
FUND TOTAL	229,486.20	₽00	229,486.20
FUND 254 CABLE TV FUND			
254-1088-431.72-01 OPERATING SUPPLIES / OPERATING SUPPLIES 1905 12/20 AP 05/20/20 0000000 PARKADE PRINTER, INC.	8.31		05/28/20
#9 WINDOW ENVELOPES 1942 12/20 AP 05/12/20 0000000 KIRK GROSS COMPANY NAME PLATE-M MENNEN	10.00		05/28/20
ACCOUNT TOTAL	18.31	.00	18.31
254-1088-431.93-01 EQUIPMENT / EQUIPMENT 1942 12/20 AP 05/06/20 0000000 B & H PHOTO-VIDEO-PRO AUDIO DIGITAL MIXER/RECORDER PO 56495	1,326.88		05/28/20
ACCOUNT TOTAL	1,326.88	.00	1,326.88
FUND TOTAL	1,345.19	₽00	1,345.19

ACCOUNT ACTIVITY LISTING

PREPARED 05/28/2020, 11:31:52 PROGRAM GM360L

PAGE 14 ACCOUNTING PERIOD 11/2020

GROUP F NBR NE	O ACCTGTRANSACTION BR PER. CD DATE NUMBER	DESCRIPTION	DEBITS	CREDITS	
	PARKING FUND 435.71-01 OFFICE SUPPLIES / OFFI	ICE SUPPLIES			
1905	12/20 AP 05/20/20 0000000 #9 WINDOW ENVELOPES	PARKADE PRINTER, INC.	20.77		05/28/20
	ACCOUNT TOTAL		20.77	and 0	20.77
	FUND TOTAL		20.77	a 0 0	20.77
FUND 261	TOURISM & VISITORS				
261-2291 1937	-423.73-52 OTHER SUPPLIES / BROCK 12/20 AP 05/07/20 0000000 PRINT 20,000 CEDAR VALLEY	PROFESSIONAL OFFICE SERVICES	3,127.08		05/28/20
	ACCOUNT TOTAL		3,127.08	.00	3,127.08
261-2291	-423.73-54 OTHER SUPPLIES / PROMO	OTIONAL ITEMS			
1937		BANKERS ADVERTISING COMPANY LOGO	803.34		05/28/20
	ACCOUNT TOTAL		803.34	.00	803.34
261-2291	-423.73-55 OTHER SUPPLIES / MEDIA	A.			
1937	12/20 AP 05/11/20 0000000 FY20 TRAVELIOWA.COM		1,500.00		05/28/20
1937	12/20 AP 05/11/20 0000000		3,500.00		05/28/20
1937	12/20 AP 04/30/20 0000000 CLIENT ADMIN/MEDIA MANGMT	ZLR IGNITION IGNITION REPORT	392.50		05/28/20
1937	12/20 AP 04/30/20 0000000 GOOGLE PAID SEARCH	ZLR IGNITION	1,074.98		05/28/20
1937	12/20 AP 04/30/20 0000000	CEDAR FALLS, CITY OF	167.50		05/28/20
	ACCOUNT TOTAL		6,634.98	. 00	6,634.98
261-2291	-423.83-04 TRANSPORTATION&EDUCATI	ION / DUES & MEMBERSHIPS			
1937		CEDAR TRAILS PARTNERSHIP	35.00		05/28/20
1937	12/20 AP 05/08/20 0000000 ANNUAL MEMBERSHIP	LEAGUE OF AMERICAN BICYCLISTS	40.00		05/28/20
	ACCOUNT TOTAL		75.00	200	75.00

261-2291-423.85-51 UTILITIES / EVENTS, BIDS, & SPONSORS

PREPARED 05/28/2020, 11:31:52 PROGRAM GM360L CITY OF CEDAR FALLS ACCOUNT ACTIVITY LISTING

PAGE 15 ACCOUNTING PERIOD 11/2020

CITY OF CEDAR FALLS			
GROUP PO ACCTGTRANSACTION NBR NBR PER. CD DATE NUMBER DESCRIPTION	DEBITS	CREDITS	CURRENT BALANCE POST DT
FUND 261 TOURISM & VISITORS 261-2291-423.85-51 UTILITIES / EVENTS, BIDS, & SPONSORS 1937 12/20 AP 05/12/20 0000000 SANDEE'S LIMITED 7 ACRYLIC AWARDS-ANNUAL TOURISM AWARDS	continued 269.50		05/28/20
ACCOUNT TOTAL	269.50	∈, 00	269.50
261-2291-423.88-43 OUTSIDE AGENCIES / COMMUNITY BETTERMENT GRTS 1937	2,500.00		05/28/20 05/28/20
GRANT:CF COMMUTY THEATRE BACK STAGE ENHANCEMENTS 1937 12/20 AP 05/13/20 0000000 WATERLOO-CEDAR FALLS SYMPHONY GRANT:WCF SYMPHONY-EDUC. PROGRAMMING	4,000.00		05/28/20
ACCOUNT TOTAL	12,500.00	₌₄ 0 0	12,500.00
FUND TOTAL	23,409.90	₌ 00	23,409.90
FUND 262 SENIOR SERVICES & COMM CT FUND 291 POLICE FORFEITURE FUND FUND 292 POLICE RETIREMENT FUND 292-5521-415.54-01 WORKERS COMP / POLICE WORKERS COMP 1942 12/20 AP 05/18/20 0000000 ARTHUR J. GALLAGHER RISK MGMT 18-19 WC AUDIT	390.00		05/28/20
ACCOUNT TOTAL	390.00	44 0 0	390.00
FUND TOTAL	390.00	00	390.00
FUND 293 FIRE RETIREMENT FUND 293-4511-414.54-02 WORKERS COMP / FIRE WORKERS COMP 1942 12/20 AP 05/18/20 0000000 ARTHUR J. GALLAGHER RISK MGMT 18-19 WC AUDIT	5,127.55		05/28/20
ACCOUNT TOTAL	5,127.55	ુ∗ 0 0	5,127.55
FUND TOTAL	5,127.55	0.0	5, 127.55

ACCOUNT ACTIVITY LISTING PREPARED 05/28/2020, 11:31:52

PROGRAM GM360L CITY OF CEDAR FALLS

PAGE 16 ACCOUNTING PERIOD 11/2020

CITY OF CEDAR FALLS			
GROUP PO ACCTGTRANSACTION NBR NBR PER. CD DATE NUMBER DESCRIPTION	DEBITS	CREDITS	CURRENT BALANCE
FUND 294 LIBRARY RESERVE FUND 295 SOFTBALL PLAYER CAPITAL 295-2253-423.92-01 STRUCTURE IMPROV & BLDGS / STRUCTURE IMPROV & BLDGS 1912 12/20 AP 05/04/20 0000000 ECHO GROUP, INC.	745.60		05/28/20
PHI MOGUL BASE ACCOUNT TOTAL	745.60	.00	745.60
FUND TOTAL	745.60	.00	745.60
FUND 296 GOLF CAPITAL FUND 297 REC FACILITIES CAPITAL FUND 298 HEARST CAPITAL FUND 311 DEBT SERVICE FUND FUND 402 WASHINGTON PARK FUND FUND 404 FEMA			
3206-CENTER ST.COR.STRSCP SERVICES THRU 04/30/20	7,979.10		05/28/20
PROJECT#: 023206 1894	10,065.50		05/28/20
ACCOUNT TOTAL	18,044.60	.00	18,044.60
FUND TOTAL	18,044.60	00	18,044.60
FUND 405 FLOOD RESERVE FUND FUND 407 VISION IOWA PROJECT FUND 408 STREET IMPROVEMENT FUND FUND 430 2004 TIF BOND 430-1220-431.97-52 TIF BOND PROJECTS / PETER MELENDY PARK 1894 12/20 AP 05/25/20 0000000 VIETH CONSTRUCTION CORPORATIO 3208-PETER MELENDY PARK PROJECT#: 023208	23,275.00		05/28/20
ACCOUNT TOTAL	23,275.00	0.0	23,275.00
430-1220-431.97-61 TIF BOND PROJECTS / IND PARK MAINT & IMPROVE 1942	63,804.50		05/28/20
ACCOUNT TOTAL	63,804.50	00	63,804.50

PREPARED 05/28/2020, 11:31:52 ACCOUNT ACTIVITY LISTING

PROGRAM GM360L

PAGE 17 ACCOUNTING PERIOD 11/2020

GROUP PO			DEBITS	CREDITS	CURRENT BALANCE
NBR NBR	PER. CD DATE NUMBE	R DESCRIPTION		CKEDIIS	
	004 TIF BOND				
430-1220-4 1894	431.97-82 TIF BOND PROJECTS /	CUNNINGHAM CONSTRUCTION CO.,	221 864 76		05/28/20
1894	3180-DOWNTOWN STREETSCAPE	CONNINGHAM CONSTRUCTION CO.,	221,004.70		03/20/20
PROJECT#					
1894	12/20 AP 05/15/20 0000000	ADVANCED ENVIRONMENTAL TESTIN	1,441.50		05/28/20
	3180-DOWNTOWN STREETSCAPE	3RD ST TUNNEL			
PROJECT#					/ /
1930	12/20 AP 05/14/20 0000000	MENARDS-CEDAR FALLS	99.99		05/28/20
DD C TD CD II	FABRIC FOR UNDERPAVERS				
PROJECT#		BENTON'S READY MIX CONCRETE,	493.50		05/28/20
1930	12/20 AP 05/13/20 0000000 CONCRETE FOR STREET SCAPE	BENION'S READI MIX CONCRETE,	4,73.50		05/20/20
PROJECT#					
	12/20 AP 05/06/20 0000000	BENTON'S READY MIX CONCRETE,	511.00		05/28/20
	CONCRETE FOR 4TH AND	WASHINGTON STREET SCAPE			
PROJECT# :	: 023188				
					004 410 75
	ACCOUNT TOTA	L	224,410.75	.00	224,410.75
430-1220-4	431.97-83 TIF BOND PROJECTS /	TIP LEGAL FRES			
	12/20 AP 04/22/20 0000000		183.00		05/28/20
	LGL:HWY.58 CORR.URB.RENEW				
	ACCOUNT TOTA	L	183.00	.00	183.00
	TIME HOURT		311,673.25	.00	311,673.25
	FUND TOTAL		311,6/3.25	00	311,673.23
FUND 431 20	014 BOND				
FUND 432 20	003 BOND				
FUND 433 20					
FUND 434 20					
FUND 435 19					
FUND 436 20		WEGE 16M CEREER			
	131.94-83 CAPITAL PROJECTS /	TERRACON CONSULTANTS, INC.	7,825.00		05/28/20
1034	3118-W.1ST ST. RECONST.		7,023.00		03/20/20
PROJECT# :	023118	03/22/20 03/03/20			
	ACCOUNT TOTAL	L	7,825.00	.00	7,825.00
	51DVD		7 025 00	==0.0	7 005 00
	FUND TOTAL		7,825.00	.00	7,825.00

ACCOUNTING PERIOD 11/2020

PREPARED 05/28/2020, 11:31:52 ACCOUNT ACTIVITY LISTING

PROGRAM GM360L

CITY OF CEDAR FALLS

GROUP PO ACCTG ----TRANSACTION----NBR NBR PER. CD DATE NUMBER DESCRIPTION CREDITS POST DT ----FUND 437 2018 BOND FUND 438 2020 BOND FUND FUND 439 2008 BOND FUND FUND 443 CAPITAL PROJECTS FUND 472 PARKADE RENOVATION FUND 473 SIDEWALK ASSESSMENT FUND 483 ECONOMIC DEVELOPMENT 483-2245-432.89-02 MISCELLANEOUS SERVICES / PROPERTY TAX REBATES 05/28/20 12/20 AP 05/26/20 0000000 RIVER PLACE PROPERTIES, LC 404,663.00 1921 RMB:5TH ANNUAL TAX REBATE RIVER PLACE PROPERTIES ACCOUNT TOTAL 404,663.00 .00 404,663,00 483-2245-432.89-16 MISCELLANEOUS SERVICES / ECON DEVEL MARKETING 05/28/20 12/20 AP 05/19/20 0000000 JOURNAL COMMUNICATIONS INC. 1,365.00 2020 EDITION AD IEDA COOP MARKETING 12/20 AP 05/13/20 0000000 TOWA ECONOMIC DEV. AUTHORITY F 600.00 05/28/20 1921 COOP ADVERTISING SITE SELECTION MAG-MAY'20 ACCOUNT TOTAL 1,965.00 .00 1,965.00 406,628.00 .00 406,628.00 FUND TOTAL FUND 484 ECONOMIC DEVELOPMENT LAND FUND 541 2018 STORM WATER BONDS FUND 544 2008 SEWER BONDS FUND 545 2006 SEWER BONDS FUND 546 SEWER IMPROVEMENT FUND FUND 547 SEWER RESERVE FUND FUND 548 1997 SEWER BOND FUND FUND 549 1992 SEWER BOND FUND FUND 550 2000 SEWER BOND FUND FUND 551 REFUSE FUND 551-6685-426.81-20 PROFESSIONAL SERVICES / HUMANE SOCIETY 12/20 AP 05/01/20 0000000 WATERLOO, CITY OF 485.00 05/28/20 1936 DEER DISPOSAL; 4/1-4/30/20 485.00 .00 485.00 ACCOUNT TOTAL 551-6685-436.73-01 OTHER SUPPLIES / REPAIR & MAINT. SUPPLIES 98.78 05/28/20 12/20 AP 05/13/20 0000000 MENARDS-CEDAR FALLS 1903 AND STYROFOAM DOOR SUPPLIES FOR ROLL OFFS 12/20 AP 05/12/20 0000000 O'DONNELL ACE HARDWARE 25.99 05/28/20 1903 GRASS SEED FOR TRANSFER 124.77 .00 124.77 ACCOUNT TOTAL

ACCOUNT ACTIVITY LISTING PREPARED 05/28/2020, 11:31:52

TEETH FOR MR. MANHOLE

ACCOUNTING PERIOD 11/2020 PROGRAM GM360L CITY OF CEDAR FALLS GROUP PO ACCTG ----TRANSACTION----DEBITS CREDITS BALANCE NBR NBR PER. CD DATE NUMBER DESCRIPTION POST DT ----FUND 551 REFUSE FUND 551-6685-436.73-05 OTHER SUPPLIES / OPERATING EQUIPMENT 05/28/20 12/20 AP 05/11/20 0000000 MENARDS-CEDAR FALLS 299.99 EXTENSION LADDER 05/28/20 581.33 12/20 AP 04/30/20 0000000 NAPA AUTO PARTS 1930 PARTS & EXPENSES 4/30/20 . 32 2.0 0.0

PARIS & EAFENSES 4/30/20			
ACCOUNT TOTAL	881.32	a: 0 0	881,32
551-6685-436.73-06 OTHER SUPPLIES / BUILDING REPAIR 1903 12/20 AP 05/13/20 0000000 MILLER FENCE CO., INC. GATE REPAIR BLUFF STREET	1,584,00		05/28/20
ACCOUNT TOTAL	1,584,00	. 00	1,584.00
551-6685-436.87-02 RENTALS / MATERIAL DISPOSAL/HANDLIN 1903	372.05 659.60		05/28/20 05/28/20
ACCOUNT TOTAL	1,031.65	.00	1,031.65
FUND TOTAL	4,106.74	₽00	4,106.74
FUND 552 SEWER RENTAL FUND 552-6655-436.72-01 OPERATING SUPPLIES / OPERATING SUPPLIES 1911	34.38 535.01		05/28/20 05/28/20
ACCOUNT TOTAL	569.39	_00	569.39
552-6655-436.72-99 OPERATING SUPPLIES / POSTAGE 1911 12/20 AP 05/09/20 0000000 UNITED PARCEL SERVICE RETURN TO GRAINGER	8.76		05/28/20
ACCOUNT TOTAL	8.76	.00	8.76
552-6655-436.73-13 OTHER SUPPLIES / SANITARY SEWERS 1930 12/20 AP 05/21/20 0000000 UTILITY EQUIPMENT COMPANY CONCRETE SPACERS FOR MANHOLES	547.40		05/28/20
1930 12/20 AP 05/20/20 0000000 CRITEX LLC	515.12		05/28/20

ACCOUNTING PERIOD 11/2020

ACCOUNT ACTIVITY LISTING PREPARED 05/28/2020, 11:31:52

PROGRAM GM360L

CITY OF CEDAR FALLS

...... GROUP PO ACCTG ----TRANSACTION----DEBITS CREDITS NBR NBR PER. CD DATE NUMBER DESCRIPTION POST DT ----FUND 552 SEWER RENTAL FUND continued 552-6655-436.73-13 OTHER SUPPLIES / SANITARY SEWERS 12/20 AP 05/08/20 0000000 BENTON'S READY MIX CONCRETE, 05/28/20 1,071.00 GREENHILL, DEENA, VALLEY HI BOX OUT CONCRETE ROWND, 2,133.52 2,133.52 ACCOUNT TOTAL 552-6655-436.73-27 OTHER SUPPLIES / IOWA ONE CALL 578.70 05/28/20 1903 12/20 AP 05/15/20 0000000 IOWA ONE CALL IOWA ONE CALL APRIL 2020 578.70 .00 578.70 ACCOUNT TOTAL 552-6655-436.92-01 STRUCTURE IMPROV & BLDGS / STRUCTURE IMPROV & BLDGS 12/20 AP 05/13/20 0000000 BENTON'S SAND & GRAVEL, INC. 3,635.55 05/28/20 1911 REPAIR WATER LEAK TREATMENT PLANT 3,635,55 . 00 3,635.55 ACCOUNT TOTAL 552-6665-436.72-26 OPERATING SUPPLIES / TESTING & LAB 12/20 AP 05/15/20 0000000 MIDLAND SCIENTIFIC, INC. 322.08 05/28/20 1911 LAB SUPPLIES 100 322.08 322.08 ACCOUNT TOTAL 552-6665-436.72-60 OPERATING SUPPLIES / SAFETY SUPPLIES 05/28/20 38.75 1911 12/20 AP 05/19/20 0000000 CINTAS FIRST AID & SAFETY 1ST AID CABINET-RESTOCK . O O 38.75 38.75 ACCOUNT TOTAL 552-6665-436.73-05 OTHER SUPPLIES / OPERATING EQUIPMENT 05/28/20 12/20 AP 05/21/20 0000000 O'DONNELL ACE HARDWARE 55.45 1911 BOLTS AND WASHERS 05/28/20 12/20 AP 05/20/20 0000000 O'DONNELL ACE HARDWARE 36.67 1911 ELEC SUPPLIES 12/20 AP 05/19/20 0000000 O'DONNELL ACE HARDWARE 35.35 05/28/20 1911 BATTERIES 24.38 05/28/20 12/20 AP 05/18/20 0000000 O'DONNELL ACE HARDWARE 1911 RETURN-COUPLINGS 12/20 AP 05/13/20 0000000 CRESCENT ELECTRIC 4.52 05/28/20 1911 ELEC SUPPLIES 05/28/20 12/20 AP 05/13/20 0000000 VAN METER, INC. 343.90 1911 MOTOR 05/28/20 12/20 AP 05/08/20 0000000 CRESCENT ELECTRIC 32.34 1911 LAMP

ACCOUNTING PERIOD 11/2020

ACCOUNT ACTIVITY LISTING PREPARED 05/28/2020, 11:31:52

PROGRAM GM360L

CITY OF CEDAR FALLS

GROUP PO ACCTG ----TRANSACTION----DEBITS CREDITS NBR NBR PER. CD DATE NUMBER DESCRIPTION POST DT ----FUND 552 SEWER RENTAL FUND 552-6665-436.73-05 OTHER SUPPLIES / OPERATING EQUIPMENT continued 12/20 AP 05/06/20 0000000 CRESCENT ELECTRIC 05/28/20 210.48 1911 PHOTOCELL LAMPS 12/20 AP 05/04/20 0000000 CRESCENT ELECTRIC 136.11 05/28/20 1911 LAMPS 05/28/20 1911 12/20 AP 05/04/20 0000000 CRESCENT ELECTRIC 90.48 LAMPS 198.00 05/28/20 12/20 AP 04/30/20 0000000 NAPA AUTO PARTS 1930 PARTS & EXPENSES 4/30/20 1,143.30 24.38 1,118.92 ACCOUNT TOTAL 552-6665-436.73-06 OTHER SUPPLIES / BUILDING REPAIR 05/28/20 12/20 AP 05/21/20 0000000 O'DONNELL ACE HARDWARE 8.69 1911 TOILET PARTS 05/28/20 161.32 1911 12/20 AP 05/14/20 0000000 JOHNSTONE SUPPLY OF WATERLOO BELT/FILTERS 170.01 .00 170.01 ACCOUNT TOTAL 552-6665-436.73-36 OTHER SUPPLIES / SAN. LIFT STATION SUPP. 12/20 AP 05/19/20 0000000 SHERWIN-WILLIAMS COMPANY 05/28/20 60.52 1911 PAINT LIFT STATION 12/20 AP 05/16/20 0000000 CANSEAL CANVAS COMPANY 564.00 05/28/20 1911 GRIT TRUCK COVER 12/20 AP 05/13/20 0000000 FASTENAL COMPANY 283.32 05/28/20 1911 ANCHORS LS 05/28/20 12/20 AP 05/13/20 0000000 GEISLER BROTHERS CO. 432.00 1911 MAU REPAIR 05/28/20 1911 12/20 AP 05/13/20 0000000 O'DONNELL ACE HARDWARE 17.98 PAINT SUPPLIES 132.50 05/28/20 1911 12/20 AP 05/05/20 0000000 CHRISTIE DOOR COMPANY DOOR REPAIR LS 1,490.32 . 00 1,490.32 ACCOUNT TOTAL 552-6665-436.86-01 REPAIR & MAINTENANCE / REPAIR & MAINTENANCE 12/20 AP 05/08/20 0000000 WBC MECHANICAL, INC. 05/28/20 1911 834.11 HEAT EXCHANGER #1 1,170.50 05/28/20 1911 12/20 AP 05/07/20 0000000 AUTOMATIC SYSTEMS CO. SCADA SYSTEM REPAIR 05/28/20 12/20 AP 04/23/20 0000000 RASMUSSON CO., THE 125.00 CRANE SERVICE .00 2.129.61 ACCOUNT TOTAL 2,129.61

ACCOUNT ACTIVITY LISTING PREPARED 05/28/2020, 11:31:52

FRONT FAN KITS FOR PC'S ENGINEERING

PROGRAM GM360L

CITY OF CEDAR FALLS

ACCOUNTING PERIOD 11/2020 GROUP PO ACCTG ----TRANSACTION----NBR NBR PER. CD DATE NUMBER DESCRIPTION DEBITS CREDITS POST DT ---FUND 552 SEWER RENTAL FUND 552-6665-436.86-12 REPAIR & MAINTENANCE / TOWELS 12/20 AP 05/18/20 0000000 CITY LAUNDERING CO. 38.75 05/28/20 RIIGS .00 38.75 38.75 ACCOUNT TOTAL 552-6665-436.86-29 REPAIR & MAINTENANCE / LAB & TESTING 12/20 AP 05/18/20 0000000 TESTAMERICA LABORATORIES, INC 814.50 05/28/20 1911 TESTING 814.50 . 00 814.50 ACCOUNT TOTAL 24.38 13,048.86 13,073.24 FUND TOTAL FUND 553 2004 SEWER BOND FUND 555 STORM WATER UTILITY 555-2230-432.73-34 OTHER SUPPLIES / STORM SEWERS 05/28/20 18.95 1930 12/20 AP 05/21/20 0000000 BUILDERS SELECT LLC STORM SEWER LINE PATCH 18.95 .00 18.95 ACCOUNT TOTAL 18.95 18.95 FUND TOTAL .00 FUND 570 SEWER ASSESSMENT FUND 606 DATA PROCESSING FUND 606-1078-441.71-01 OFFICE SUPPLIES / OFFICE SUPPLIES 05/28/20 12/20 AP 05/20/20 0000000 PARKADE PRINTER, INC. 8.31 #9 WINDOW ENVELOPES . 00 8.31 8.31 ACCOUNT TOTAL 606-1078-441.81-40 PROFESSIONAL SERVICES / PUBLIC INFORMATION PROG. 12/20 AP 04/21/20 0000000 PROFESSIONAL OFFICE SERVICES 8,601.71 05/28/20 1905 PRINT SPRING '20 CURRENTS . 00 8,601.71 ACCOUNT TOTAL 8,601,71 606-1078-441.86-01 REPAIR & MAINTENANCE / REPAIR & MAINTENANCE 30.00 05/28/20 12/20 AP 05/22/20 0000000 RAZOR SHARP 1905 SHARPEN PAPER CUTTER 12/20 AP 03/19/20 0000000 IT SAVVY, LLC 210.00 05/28/20

ACCOUNT ACTIVITY LISTING PREPARED 05/28/2020, 11:31:52

PROGRAM GM360L CITY OF CEDAR FALLS

PAGE 23 ACCOUNTING PERIOD 11/2020

GROUP F	PO ACCTGTRANSACTION				CURRENT
NBR NE		DESCRIPTION	DEBITS		BALANCE
	0.0 pt 410				POSI DI
	DATA PROCESSING FUND 3-441.86-01 REPAIR & MAINTENANCE /	PEDATE & MAINTENANCE	continued		
000-1076		REFERENCE WITH THE TENED			5.40.00
	ACCOUNT TOTAL		240.00	200	240.00
	FUND TOTAL		8,850.02	₊ 00	8,850.02
FUND 680	HEALTH INSURANCE FUND				
	HEALTH SEVERANCE HEALTH INSURANCE - FIRE				
FUND 685	VEHICLE MAINTENANCE FUND				
685-6698 1893	3-446.72-05 OPERATING SUPPLIES / GF 12/20 AP 04/30/20 0000000 F		65.86		05/28/20
1930	WELDING AND CUTTING GAS 12/20 AP 04/30/20 0000000 N		3,944.75		05/28/20
1930	PARTS & EXPENSES 4/30/20	VAFA AUTO PARTO	3,341.73		03/20/20
	ACCOUNT TOTAL		4,010.61	.00	4,010.61
	3-446.72-16 OPERATING SUPPLIES / TO 12/20 AP 04/30/20 0000000 N		446.92		05/28/20
	PARTS & EXPENSES 4/30/20				
	ACCOUNT TOTAL		446.92	.00	446.92
685-6698	3-446.73-04 OTHER SUPPLIES / VEHICL	LE SUPPLIES			
1903	12/20 AP 05/09/20 00000000 I MISC SHOP SUPPLIES		785.38		05/28/20
1930	12/20 AP 04/30/20 0000000 N	NAPA AUTO PARTS	36,897.21		05/28/20
1930	PARTS & EXPENSES 4/30/20 12/20 AP 04/06/20 0000000 E	BROWN'S HEAVY EQUIPMENT, INC.	3,350.00		05/28/20
	CIRCLE GEAR #260				
	ACCOUNT TOTAL		41,032.59	.00	41,032.59
685-6698	3-446.86-12 REPAIR & MAINTENANCE /	TOWELS			
1930	12/20 AP 05/21/20 0000000 C SHOP TOWELS		35.00		05/28/20
	ACCOUNT TOTAL		35.00	.00	35.00
	FUND TOTAL		45,525.12	.00	45,525.12

ACCOUNTING PERIOD 11/2020

PREPARED 05/28/2020, 11:31:52 ACCOUNT ACTIVITY LISTING

PROGRAM GM360L

DESCRIPTION	DEBITS	CREDITS	CURRENT BALANCE POST DT
MP INSURANCE ARTHUR J. GALLAGHER RISK MGMT	5,658.45		05/28/20
	5,658.45	.00	5,658.45
	5,658.45	00	5,658.45
INSURANCE SWISHER & COHRT, P.L.C. 4/1/20-4/30/20 SWISHER & COHRT, P.L.C.	286.30 684.00		05/28/20 05/28/20
4/7/20-4/17/20 SWISHER & COHRT, P.L.C. 4/2/20-4/6/20	230.00		05/28/20
	1,200.30	.00	1,200.30
	1,200.30	· + 0 0	1,200.30
	1,152,709.87	54.38	1,152,655.49
A .	P INSURANCE RTHUR J. GALLAGHER RISK MGMT NSURANCE WISHER & COHRT, P.L.C. 4/1/20-4/30/20 WISHER & COHRT, P.L.C. 4/7/20-4/17/20 WISHER & COHRT, P.L.C.	P INSURANCE RTHUR J. GALLAGHER RISK MGMT 5,658.45 5,658.45 S,658.45 NSURANCE WISHER & COHRT, P.L.C. 286.30 4/1/20-4/30/20 WISHER & COHRT, P.L.C. 684.00 4/7/20-4/17/20 WISHER & COHRT, P.L.C. 230.00 4/2/20-4/6/20 1,200.30 1,200.30	P INSURANCE RTHUR J. GALLAGHER RISK MGMT 5,658.45 5,658.45 00 NSURANCE WISHER & COHRT, P.L.C. 286.30 4/1/20-4/30/20 WISHER & COHRT, P.L.C. 694.00 4/7/20-4/17/20 WISHER & COHRT, P.L.C. 230.00 4/2/20-4/6/20 1,200.30 1,200.30 00